

# GLOBAL LEADER IN FLUID HANDLING TECHNOLOGIES



sales@novatech-usa.com www.novatech-usa.com Tel: (866) 433-6682 Fax: ( Tel: (281) 359-8538 Fax: (

Fax: (866) 433-6684 Fax: (281) 359-0084



in and the

### PUMPS

#### 7-28 SOLENOID METERING PUMP

7-8 PULSATRON SERIES MP 9-10 PULSATRON SERIES E PLUS 11-12 PULSATRON SERIES E+RC 13-14 PULSATRON SERIES HV 15-16 PULSATRON SERIES E 17-18 PULSATRON SERIES E-DC 19-20 PULSATRON SERIES A PLUS 21-22 PULSTRON SERIES T7 23-24 PULSATRON SERIES C PLUS 25-26 PULSATRON SERIES C 27-28 PULSATRON OPTIONAL ACCESSORIES

#### 27-32 MOTOR DRIVEN METERING PUMP

29-30 BLACKLINE SERIES MD 31-32 BLACKLINE PRO

#### **33-36** PERISTALTIC METERING PUMP

33-34 CHEM-TECH SERIES XP 35-36 CHEM-TECH SERIES XPV

#### **37-38** DIAPHRAGM METERING PUMP

37-38 CHEM-TECH SERIES 100

#### **37-42** PERISTALTIC METERING PUMP

39 MEC-O-MATIC SERIES DOLPHIN 40 MEC-O-MATIC SERIES VSP 41-42 MEC-O-MATIC SERIES 2400T & 2400T PLUS



Distributed by: Nova-Tech International Inc

#### **PULSAFEEDER.COM**



# **TABLE OF CONTENTS**

## CONTROLLERS

#### 43-46 COOLING TOWER CONTROLLERS

43-44 MICROVISION EX 45 MICROVISION 46 MICROTRAC

#### 47-48 BOILER CONTROLLERS

47-48 MICROVISION BOILER

#### **49** CONDENSATE CONTROLLERS

49 MICROVISION CONDENSATE

#### **50** PROGRAMMABLE TIMER

50 MICROVISION TIMER

## ACCESSORIES

51-54 WATER METERS

55 CAPACITOR RETURN VALVE

> 56 SOLENOID VALVE

57-58 CORROSION COUPON RACKS

> 59-60 MIXERS

61-62 SOLUTION TANKS

> 63 FLOW METER

63 PRESSURE REDUCING VALVE

64 BACK PRESSURE VALVE

64 WALL MOUNT BRACKET

> 65 LOW FLOW METER

65 PRESSURE GAUGE

66 CORPORATION STOP

67-68 PULSATION DAMPENER



#### **PULSAFEEDER.COM**

www.novatech-usa.com Tel: 1 (866) 433-6682










# SOLUTIONS PROVIDER

With over 75 years of expertise, each pump is uniquely designed for the task at hand, from simple solutions to the most advanced and demanding applications.



### RELIABLE, QUALITY PRODUCTS

Pulsafeeder's production process, meet ISO 9001:2015 quality standards. Our manufacturing facility uses Six-Sigma and Lean Kaizen tools.



TRUSTED SOLUTIONS

Offering one of the broadest selections of pumping principles, designs, materials and options available, Pulsafeeder pumps are time and field tested to meet or exceed your expectations.

### \*PULSAFEEDER

Distributed by: Nova-Tech International Inc

#### **PULSAFEEDER.COM**

www.novatech-usa.com Tel: 1 (866) 433-6682



3






#### INDUSTRY & APPLICATION SUPPORT

Channel support group of customer service, technical service, engineers, and sales team provide world class support and service to all our customers worldwide.



# GLOBAL SALES & SERVICE

Through our global network of representatives, Pulsafeeder assures that products & local support are available for total customer satisfaction



**DID YOU KNOW?** 

Pulsafeeder's beginnings date back to 1942 – when Larry Wilson designed the first pump that could dose chemicals at an adjustable flow, both accurately and without leakage.

Distributed by: Nova-Tech International Inc

#### **PULSAFEEDER.COM**

www.novatech-usa.com Tel: 1 (866) 433-6682 \*PULSAFEEDER

www.novatech-usa.com Tel: 1 (866) 433-6682

4

# <sup>5</sup> MARKETS & APPLICATIONS



#### WE HAVE THE PRODUCTS FOR YOUR INDUSTRY

We have experience with thousands of liquids that allow us to deliver proven solutions for your application.



#### **COOLING TOWER**

Eliminate corrosion scale and slime.

- Corrosion Inhibitors
- Scale Inhibitors
- Biocides



### BOILER

Eliminate corrosion, and scale build-up

- Corrosion Inhibitors
- Scale Inhibitors




# AGRICULTURE & IRRIGATION

Drinking water treatment, feed water antibiotic, egg production cleaning/ sanitizing, grow out process, to medication & antimicrobials of livestock drinking water.

- Insecticides
- Rust control additives



Nova-Tech International Inc



#### AUTOMOTIVE

Solution for maintaining concentrated solutions in car wash systems and also blending applications in automotive manufacturing processes.

- Cleaning Foam
- Wax
- Tire Shine



POOL & SPA

Chlorination, pH control and more

- Chlorine
- Soda Ash

#### PULSAFEEDER.COM

www.novatech-usa.com Tel: 1 (866) 433-6682



VULSAFEEDER.COM



#### **CHEMICAL FEED**

- Acids & Bases
- Alcohols & Solvents
- Soaps & Detergents



### WATER CONDITIONING

Potable Water

- Sodium Hypochlorite
- Hydrogen Peroxide
- Soda Ash
- Fluoride
- Phosphate
- Potassium Permanganate



6

\_\_\_\_\_

#### WASTEWATER TREATMENT

Pollution control of waters being returned to the environment and fresh water from recycling of industrial process water

- Polymer
- Sodium Hydroxide
- Sulfuric Acid
- Ferric Chloride



WAREWASH Low flow detergent injection • Detergents



FOOD & BEVERAGE Breweries, distilleries, bottling,

animal feed and wineries

- Colorants & Dyes
- Sugars
- Edible Oils



**PULP & PAPER** 

Injection of bleach, dyes or additives to chemical injection for waste water treatment

- Sodium Hypochlorite
- Dyes
- Additives

### Distributed by: Nova-Tech International Inc

#### **PULSAFEEDER.COM**

www.novatech-usa.com Tel: 1 (866) 433-6682

### \*PULSAFEEDER

### <sup>7</sup> PULSATRON SERIES MP ELECTRONIC METERING PUMPS

### **ADVANTAGES**

- Six-button Touch Pad Control with internationally recognized symbols for simplified programming.
- Simple Prompts in plain language allow for easy-to-understand instructions for programming. Available in four languages.
- LCD, 3 line backlit multi-lingual display allows for easy reading and user-friendly programming.
- Calibrated Flow Rate display in GPH or LPH with total volume pumped in the last day, month and since last reset.

### **APPLICATIONS**

- Water Treatment
- Wastewater Treatment
- Water Conditioning
- Food & Beverage
- Chemical Feed
- Automotive

### **FEATURES & BENEFITS**

- Automatic Control, Fully scalable 4-20mA input signal that can also be calibrated to precisely match the current signal reading of the sending device.
- Manual Control allows for a combined 1000:1 turndown resulting in accurate metering for critical applications.
- An optional 4-20mA output provides a remote indication of pump speed, you can remotely confirm the pump's speed is adjusting to your process parameters, and more accurately estimate chemical usage over time. Factory calibrated for easy installation in the field.
- · Flow Verification option is available on select sizes.
- Relay Output for computer interface or AC power allows for remote pump status.
- Alarm Signals for signal loss, full count, circuit failure, pulse overflow and pulse rate high.
- Liquid low level indicator capability is standard.
- Timed Sequences can be set for selected intervals and rate for repetitive metering.
- Pulse Signals can be multiplied or divided by 1 to 999 allowing for nominal and peak requirements.
- Safe & Easy Priming with durable leakfree bleed valve assembly (standard).



### **SERIES MP**

MODEL	Capacity	Nominal (I	Pressure (Max)			
MODEL	GPH	GPD	LPH	PSIG	BAR	
LMK2	0.13	3	0.5	300	21	
LMB2	0.21	5	0.8	250	17	
LMA2	0.25	6	0.9	150	10	
LMD3	0.50	12	1.9	250	17	
LMB3	0.50	12	1.9	150	10	
LMA3	0.50	12	1.9	100	7	
LMK3	0.60	14	2.3	100	7	
LMF4	0.85	20	3.2	250	17	
LMD4	0.90	22	3.4	150	10	
LMB4	1.00	24	3.8	100	7	
LMH4	1.70	41	6.4	250	17	
LMG4	1.75	42	6.6	150	10	
LME4	1.85	44	7.0	100	7	
LMK5	2.50	60	9.5	150	10	
LMH5	3.15	76	11.9	150	10	
LMH6	5.00	120	18.9	100	7	
LMK7	8.00	192	30.3	50	3.3	
LMH7	10.00	240	37.9	35	2.4	
LMH8	21.00	504	79.5	20	1.3	

### CONTROLS

- 4-20mA or 20-4mA.
- Water meter Pulse input.
- · Timed cycle operation.
- Single shot batch (count strokes).



Distributed by: Nova-Tech International Inc

#### **PULSAFEEDER.COM**



Reproducibility:			+/- 2% at ma	ximum capacity
Viscosity Max Centip	ooise:		1,000 CPS standard Models up to 10,000 CPS available	
Controls:			6-Station Sw	
Status Display:			Graphical LC	D with Back Light
LED Indicator Lights	Donal Maun	<b>4</b> .	Power On - 0	Green
			Pulsing - Gre	en Flashing
			Stop - Red	
Stroke Frequency Ma			125 SPM	
External Stroke Freq		/	4-20mADC, 2	20-4 mADC External Pacing
Output Relay (Signal	Level Optior	ו):	24 VDC, 10 ı	
Output Relay (Power				/60 Hz, 0.5 Amps
Optional 4-20mA Out			24 VDC (850	Ohms Max.)
Stroke Frequency Tu		io:	100:1	
Stroke Length Turn-I	Down Ratio:		10:1	
Power Input:			115 VAC / 50-60 Hz / 1 ph	
			230 VAC / 50-60 Hz / 1 ph	
Average Current Dra	w:			
@ 115 VAC; Amps:			1.0 Amps	
@ 230 VAC; Amps:			0.5 Amps	
Peak Input Power:			300 Watts	
Average Input Power	r @ Max SPM	:	130 Watts	
Approvals:			0	ANSI/NSF STD. 50
		1/4" ID X 3/8" C	-	3/8" ID X 1/2" OD
	Tubing	3/8" ID X 1/2" C	-	1/2" ID X 3/4" OD
Connections:		Flow Verificatio	n (Noted belov	
Piping		1/4" FNPT		1/4" FNPT
				1/2" FNPT
Capacity	GPH	0.13 to 1.85		2.50 to 21.00
Nominal (Max.):	GPD	3 to 44		60 to 504
	LPH	0.5 to 7		9.5 to 79.5





PRESSURE 20 to 300 PSI 1.3 to 21 BAR

### **APPROVALS**



### WET END MATERIALS

- GFPPL Pump Head & Fittings Great for use with most chemicals and applications such as cooling tower treatment.
- PVDF Pump Head & Fittings Great for use with corrosive chemicals and applications such as pH control.
- PVC Pump Head & Fittings Great for use with gassing chemicals such as sodium hypochlorite and applications such as water disinfection.
- 316 SS Pump Head & Fittings Great for harsh chemicals and applications such as Oil & Gas.

### CONNECTIONS

- Connections sizes are dependent on pumps GPH/LPH.
- Tubing connections in 0.25" ID x 0.38" OD, 0.38" ID x 0.50" OD, or 0.50" ID x 0.75" OD.
- Degas Head pumps have tubing connection of 0.25" ID x 0.38" OD.
- Piping connections in either 0.25" or 0.50" FNPT.
- Metric connections available in G 1/2 A threads, 4 mm ID x 6 mm OD, or 9 mm ID x 12 mm OD.



#### PULSAFEEDER.COM

www.novatech-usa.com Tel: 1 (866) 433-6682



#### <sup>9</sup> PULSATRON SERIES E PLUS ELECTRONIC METERING PUMPS

### **ADVANTAGES**

- Highly Reliable timing circuit.
- Circuit Protection against voltage and current upsets.
- Panel Mounted Fuse.
- Solenoid Protection by thermal overload with auto reset.
- Water Resistant, for outdoor and indoor applications.
- Indicator Lights, panel mounted.

### **FEATURES & BENEFITS**

- Automatic Control, available with 4-20 mADC direct or external pacing, with stop function.
- Manual Control by on-line adjustable stroke rate and stroke length.
- Auto-Off-Manual switch.
- Guided Ball Check Valve System, to reduce back flow and enhance outstanding priming characteristics.
- Safe & Easy Priming with durable leak-free bleed valve assembly (standard).



- Water Treatment
- Wastewater Treatment
- · Water Conditioning
- Food & Beverage
- Chemical Feed
- Automotive

### SERIES E PLUS

MODEL	Capacity	Nominal (I	Pressure	(Max)		
MODEL	GPH	GPD	LPH	PSIG	BAR	
LPK2	0.13	3	0.5	300	21	
LPB2	0.21	5	0.8	250	17	
LPA2	0.25	6	0.9	150	10	
LPD3	0.50	12	1.9	250	17	
LPB3	0.50	12	1.9	150	10	
LPA3	0.50	12	1.9	100	7	
LPK3	0.60	14	2.3	100	7	
LPF4	0.85	20	3.2	250	17	
LPD4	0.90	22	3.4	150	10	
LPB4	1.00	24	3.8	100	7	
LPH4	1.70	41	6.4	250	17	
LPG4	1.75	42	6.6	150	10	
LPE4	1.85	44	7.0	100	7	
LPK5	2.50	60	9.5	150	10	
LPH5	3.15	76	11.9	150	10	
LPG5	4.00	96	15.1	100	7	
LPH6	5.00	120	18.9	100	7	
LPK7	8.00	192	30.3	50	3.3	
LPH7	10.00	240	37.9	35	2.4	
LPJ7	10.00	240	37.9	80	5.5	
LPH8	25.00	600	94.6	30	2	

### \*PULSAFEEDER

Distributed by: Nova-Tech International Inc

#### PULSAFEEDER.COM

**CONTROLS** 

instrumentation.

contacting Water Meter.

Manual On/Off: Used for simple metering applications.
4-20mA DC Direct with Stop: When the application requires the metering pumps speed to be controlled remotely by

 External / Remote Pacing with Stop: When the application requires the metering pumps speed to be controlled by a



Reproducibility:			+/- 2% at maximum capacity	
Viscosity Max Centipoise:			1,000 CPS standard Models up to 10,000 CPS available	
Stroke Frequency Ma	ax Strokes Pe	er Minute:	125 SF	PM
Stroke Frequency Tu	ırn-Down Rat	io:	10:1	
Stroke Length Turn-I	Down Ratio:		10:1	
Dowor Input			115 VA	C / 50-60 Hz / 1 ph
Power Input:			230 VA	AC / 50-60 Hz / 1 ph
Average Current Dra	w:			
@ 115 VAC; Amps:			1.0 Amps	
@ 230 VAC; Amps:			0.5 Amps	
Peak Input Power:			300 Watts	
Average Input Power	r @ Max SPM		130 Watts	
Approvals:			Conforms to ANSI/NSF STD. 50	
	Tubing	1/4" ID X 3/8" C	D	3/8" ID X 1/2" OD
Connections:	Tubing	3/8" ID X 1/2" C	D	1/2" ID X 3/4" OD (LPH8 Only)
Connections.	Piping	1/4" FNPT		1/4" FNPT
	Fipilig			1/2" FNPT
Consoity	GPH	0.13 to 1.85		2.50 to 25.00
Capacity Nominal (Max.):	GPD	3 to 44		60 to 600
Nominar (Wax.).	LPH	0.5 to 7		9.5 to 94.6



2.0 to 21 BAR

### **APPROVALS**



### WET END MATERIALS

- GFPPL Pump Head & Fittings Great for use with most chemicals and applications such as cooling tower treatment.
- PVDF Pump Head & Fittings Great for use with corrosive chemicals and applications such as pH control.
- PVC Pump Head & Fittings Great for use with gassing chemicals such as sodium hypochlorite and applications such as water disinfection.
- 316 SS Pump Head & Fittings Great for harsh chemicals and applications such as Oil & Gas.

### **CONNECTIONS**

- Connections sizes are dependent on pumps GPH/LPH.
- Tubing connections in 0.25" ID x 0.38" OD, 0.38" ID x 0.50" OD.
- Degas Head pumps have tubing connection of 0.25" ID x 0.38" OD.
- Piping connections in either 0.25" or 0.50" FNPT.
- Metric connections available in G 1/2 A threads 4 mm ID x 6 mm OD, or 9 mm ID x 12 mm OD.



#### PULSAFEEDER.COM

www.novatech-usa.com Tel: 1 (866) 433-6682



Tel: 1 (866) 433-6682

10 ///////

### <sup>mmmm 11</sup> PULSATRON SERIES E+ RC ELECTRONIC METERING PUMPS

### **ADVANTAGES**

- Highly Reliable timing circuit.
- Circuit Protection against voltage and current upsets.
- Panel Mounted Fuse.
- Solenoid Protection by thermal overload with auto reset.
- Water Resistant, for outdoor and indoor applications.
- Indicator Lights, for pump stroke and water meter input.

### **FEATURES & BENEFITS**

- Automatic Control, pump speed is automatically adjusted to maintain the ratio that is set.
- Manual Control by on-line adjustable stroke length.
- Prime mode allows the pump to operate at 100% speed.
- Standby mode allows the pump to be stopped and act as a water meter signal repeater.
- Guided Ball Check Valve System, to reduce back flow and enhance outstanding priming characteristics.
- Safe & Easy Priming with durable leak-free bleed valve assembly (standard).



### CONTROLS

- Manual stroke length turn-down ration 10:1.
- Automatic stroke rate with adjustment range 0.1 to 1.0 Oz/ gallon.
- Water meter pulse per gallon setting: 1PPG, 2PPG, 4PPG & 10PPG.
- Water output signal duplicates the water meter input signal for pacing other pumps.

### **APPLICATIONS**

- Livestock
- Water Treatment
- Wastewater Treatment
- Water Conditioning
- Food & Beverage
- Chemical Feed
- Automotive

### SERIES E+ RC

MODEL	Capacity Nominal (Max)			Pressure (Max)	
MODEL	GPH	GPD	LPH	PSIG	BAR
RPE4	1.85	44	7	100	7
RPG5	4.00	96	15.1	100	7
RPH6	5.00	120	18.9	100	7
Max. Water flow @ 1 Oz/Gallon dose			RPE4	RPG5	RPH6
4030					
		GPM	4.0	8.5	10.0
@ 70 PSI (5.5	BAR)	GPM LPM	4.0 15.1	8.5 32.2	10.0 37.9



Distributed by: Nova-Tech International Inc

#### **PULSAFEEDER.COM**



Reproducibility:			+/- 2% at maximum capacity		
Viscosity Max Centipoise:		1,000 CPS standard			
Stroke Frequency M	ax Strokes Pe	er Minute:	125 SPM		
Stroke Frequency Tu	ırn-Down Rat	io:	0.1 to 1.0 Oz/Gallon		
Stroke Length Turn-	Down Ratio:		10:1		
Power Input:			115 VAC / 50-60 Hz / 1 ph		
Average Current Dra	w:				
@ 115 VAC; Amps:			1.0 Amps		
Peak Input Power:			300 Watts		
Average Input Powe	r @ Max SPM		130 Watts		
Approvals:			Conforms to ANSI/NSF STD. 50		
	Tubing	1/4" ID X 3/8" C	D		
Connections:	gniaur	3/8" ID X 1/2" C	D		
Piping 1/4" FNPT					
GPH 1.85 to 5					
Capacity Nominal (Max.):	GPD	44 to 120			
	LPH	7 to 18.9			



### **APPROVALS**



### WET END MATERIALS

- GFPPL Pump Head & Fittings Great for use with most chemicals and applications such as cooling tower treatment.
- PVDF Pump Head & Fittings Great for use with corrosive chemicals and applications such as pH control.
- PVC Pump Head & Fittings Great for use with gassing chemicals such as sodium hypochlorite and applications such as water disinfection.
- 316 SS Pump Head & Fittings Great for harsh chemicals and applications such as Oil & Gas.

### **CONNECTIONS**

- Connections sizes are dependent on pumps GPH/LPH.
- Tubing connections in 0.25" ID x 0.38" OD, 0.38" ID x 0.50" OD.
- Degas Head pumps have tubing connection of 0.25" ID x 0.38" OD.
- Piping connections in either 0.25" or 0.50" FNPT.
- Metric connections available in G 1/2 A threads 4 mm ID x 6 mm OD, or 9 mm ID x 12 mm OD.



#### PULSAFEEDER.COM

www.novatech-usa.com Tel: 1 (866) 433-6682



www.novatech-usa.com Tel: 1 (866) 433-6682

12 ///////

### <sup>mmmm 13</sup> PULSATRON SERIES HV ELECTRONIC METERING PUMPS

### **ADVANTAGES**

- Highly Reliable timing circuit.
- Circuit Protection against voltage and current upsets.
- Panel Mounted Fuse.
- Solenoid Protection by thermal overload with auto reset.
- Water Resistant, for outdoor and indoor applications.
- Indicator Lights, panel mounted.

### **FEATURES & BENEFITS**

- Automatic Control, available with 4-20 mADC direct or external pacing, with stop function.
- Manual Control by on-line adjustable stroke rate and stroke length.
- Auto-Off-Manual switch.
- Guided Ball Check Valve System, to reduce back flow and enhance outstanding priming characteristics.
- Viscosities to 20,000 CPS.

### **APPLICATIONS**

- Water Treatment
- Wastewater Treatment
- Water Conditioning
- Food & Beverage
- Chemical Feed
- Automotive

### **SERIES HV**

Capacity Nominal (Max			Max) Pressure (Max		(Max)
MODEL	GPH GPD		LPH	PSIG	BAR
LVB3	0.50	12	1.9	150	10
LVF4	1.0	24	3.8	150	10
LVG4	2.0	48	7.6	110	7
LVG5	4.0	96	15.1	110	7
LVH7	10.0	240	37.9	80	5.6

### CONTROLS

- Manual On/Off: Used for simple metering applications.
- 4-20mA DC Direct with Stop: When the application requires the metering pumps speed to be controlled remotely by instrumentation.
- External / Remote Pacing with Stop: When the application requires the metering pumps speed to be controlled by a contacting Water Meter.

\*PULSAFEEDER

Distributed by: Nova-Tech International Inc

#### PULSAFEEDER.COM



-			( 00( )	
Reproducibility:			+/- 2% at maximum capacity	
Viscosity Max Centipoise:			20,000 CPS	
Stroke Frequency Ma	ax Strokes Pe	er Minute:	125 SPM	
Stroke Frequency Tu	rn-Down Rat	io:	10:1	
Stroke Length Turn-I	Down Ratio:		10:1	
Power Input:			115 VAC / 5	50-60 Hz / 1 ph
Power input.			230 VAC / 5	50-60 Hz / 1 ph
Average Current Dra	w:			
@ 115 VAC; Amps:			1.0 Amps	
@ 230 VAC; Amps:			0.5 Amps	
Peak Input Power:			300 Watts	
Average Input Power	<sup>.</sup> @ Max SPM	:	130 Watts	
Approvals:			Conforms to	o ANSI/NSF STD. 50
Connections:	Tubing	(S) 1/2" ID X 3/4	4" OD	(S & D) 1/2" ID X 3/4" OD
Connections:	Tubing	(D) 3/8" ID X 1/2	2" OD	
a	GPH	0.5 to 1		2 to 10
Capacity Nominal (Max.):	GPD	12 to 24		48 to 240
	LPH	1.9 to 3.8		7.6 to 37.9





80 to 150 PSI 5.6 to 10 BAR

### **APPROVALS**



### WET END MATERIALS

• GFPPL & PVC Pump Head & Fittings - Great for use with most polymers and applications such as cooling tower treatment.

### CONNECTIONS

- Connections sizes are dependent on pumps GPH/LPH.
- Tubing connections in 0.50" ID x 0.75" OD suction, with 0.38" ID x 0.50" OD discharge.
- Tubing connections in 0.50" ID x 0.75" OD for both suction and discharge.



#### **PULSAFEEDER.COM**

www.novatech-usa.com Tel: 1 (866) 433-6682



#### PULSATRON SERIES E ELECTRONIC METERING PUMPS

#### 

### **ADVANTAGES**

- Highly Reliable timing circuit.
- Circuit Protection against voltage and current upsets.
- Solenoid Protection by thermal overload with auto reset.
- Water Resistant, for outdoor and indoor applications.
- Internally Dampened To Reduce Noise, very acceptable for household installations.

### **FEATURES & BENEFITS**

- Manual Control by on-line adjustable stroke rate and stroke length.
- Guided Ball Check Valve System, to reduce back flow and enhance outstanding priming characteristics.
- Safe & Easy Priming with durable leak-free bleed valve assembly (standard).

### **APPLICATIONS**

- Water Treatment
- Wastewater Treatment
- Water Conditioning
- Food & Beverage
- Chemical Feed
- Automotive

SERIES E							
MODEL	Capacit	y Nominal	(Max)	Pressur	e (Max)		
MODEL	GPH	GPD	LPH	PSIG	BAR		
LE12	0.21	5	0.8	250	17		
LE02	0.25	6	0.9	150	10		
LE33	0.50	12	1.9	250	17		
LE13	0.50	12	1.9	150	10		
LE03	0.50	12	1.9	100	7		
LE34	0.90	22	3.4	150	10		
LE14	1.00	24	3.8	100	7		
LE44	1.85	44	7	100	7		

### **CONTROLS** • Manual On/Off: Used for simple metering applications.

\*PULSAFEEDER

Distributed by: Nova-Tech International Inc

#### **PULSAFEEDER.COM**



Reproducibility:			+/- 2% at maximum capacity	
Viscosity Max Centipoise:		1,000 CPS standard Models up to 10,000 CPS available		
Stroke Frequency Ma	ax Strokes Pe	er Minute:	125 SPM	
Stroke Frequency Tu	rn-Down Rat	io:	10:1	
Stroke Length Turn-I	Down Ratio:		10:1	
Device la sut			115 VAC / 50-60 Hz / 1 ph	
Power input:			230 VAC / 50-60 Hz / 1 ph	
Average Current Dra	w:			
@ 115 VAC; Amps:			1.0 Amps	
@ 230 VAC; Amps:			0.5 Amps	
Peak Input Power:			300 Watts	
Average Input Power	· @ Max SPM	:	130 Watts	
Approvals:			Conforms to ANSI/NSF STD. 50	
	Tubing	1/4" ID X 3/8" C	D	
Connections:	Tubing	3/8" ID X 1/2" C	D	
Piping 1/4" FNPT		1/4" FNPT		
Consoitu	GPH	0.21 to 1.85		
	GPD	5 to 44		
Nominai (Max.).	LPH	0.8 to 7		
Power Input: Average Current Dra @ 115 VAC; Amps: @ 230 VAC; Amps: Peak Input Power: Average Input Power Approvals:	verage Current Draw: 0 115 VAC; Amps: 0 230 VAC; Amps: eak Input Power: verage Input Power @ Max SPM: pprovals: onnections: apacity ominal (Max ): Tubing 1/4" ID X 3/8" O 3/8" ID X 1/2" O Piping 0.21 to 1.85 GPD 5 to 44		115 VAC / 50-60 Hz / 1 ph 230 VAC / 50-60 Hz / 1 ph 1.0 Amps 0.5 Amps 300 Watts 130 Watts Conforms to ANSI/NSF STD. 50 DD	



### **APPROVALS**



### WET END MATERIALS

- GFPPL Pump Head & Fittings Great for use with most chemicals and applications such as cooling tower treatment.
- PVDF Pump Head & Fittings Great for use with corrosive chemicals and applications such as pH control.
- PVC Pump Head & Fittings Great for use with gassing chemicals such as sodium hypochlorite and applications such as water disinfection.
- 316 SS Pump Head & Fittings Great for harsh chemicals and applications such as Oil & Gas.

### **CONNECTIONS**

- Connections sizes are dependent on pumps GPH/LPH.
- Tubing connections in 0.25" ID x 0.38" OD, or 0.38" ID x 0.50" OD.
- Quick Prime tubing connections in 0.25" ID x 0.38" OD.
- Degas Head pumps have tubing connection of 0.25" ID x 0.38" OD.
- Piping connections in either 0.25" or 0.50" FNPT.
- Metric connections available in G 1/2 A threads, 4 mm ID x 6 mm OD, or 6 mm ID x 8 mm OD for Degas Head connections.



#### PULSAFEEDER.COM

www.novatech-usa.com Tel: 1 (866) 433-6682



Tel: 1 (866) 433-6682

16 //////

### PULSATRON SERIES E-DC ELECTRONIC METERING PUMPS

### **ADVANTAGES**

- Highly Reliable timing circuit.
- Circuit Protection against voltage and current upsets.
- Solenoid Protection by thermal overload with auto reset.
- Water Resistant, for outdoor and indoor applications.
- Internally Dampened To Reduce Noise, very acceptable for household installations.

### **FEATURES & BENEFITS**

- Manual Control by on-line adjustable stroke rate and stroke length.
- Guided Ball Check Valve System, to reduce back flow and enhance outstanding priming characteristics.
- Safe & Easy Priming with durable leak-free bleed valve assembly (standard).
- Powered by 12 Volts DC.

### **APPLICATIONS**

- Water Treatment
- Wastewater Treatment
- Water Conditioning
- Food & Beverage
- Chemical Feed
- Automotive

### **Series E-DC**

MODEL	Capacity	Nominal (I	lominal (Max)		(Max)
MODEL	GPH	GPD	LPH	PSIG	BAR
LS02	0.25	6	0.9	150	10
LS13	0.50	12	1.9	150	10
LS14	1.00	24	3.8	100	7
LS44	1.85	44	7.0	100	7

### CONTROLS

• Manual On/Off: Used for simple metering applications.

\*PULSAFEEDER

Distributed by: Nova-Tech International Inc

#### PULSAFEEDER.COM



#### Reproducibility:

#### Viscosity Max Centipoise:

300 CPS 1,000 CPS LS14, 44: 125 SPM Stroke Frequency Max Strokes Per Minute: Stroke Frequency Turn-Down Ratio: 10:1 Stroke Length Turn-Down Ratio: 10:1 2.6 VDC Nominal Range 11.8 - 14.0 VDC **Power Input:** Average Current Draw: Amps: LS02, 13, 14 4.0 Amps Amps: LS44 8.0 Amps Peak Input Power: Power: LS02, 13, 14 138.6 Watts Power: LS44 189 Watts Average Input Power @ Max SPM: Power: LS02, 13, 14 50.4 Watts Power: LS44 100.8 Watts 1/4" ID X 3/8" OD Tubing **Connections:** 3/8" ID X 1/2" OD Piping 1/4" FNPT GPH 0.25 to 1.85 Capacity Nominal (Max.): GPD 6 to 44 LPH 0.9 to 7

+/- 3% at maximum capacity

LS02. 13:



### **APPROVALS**





18 //////

Tested and Certified by WQA against NSF/ANSI 61 & 372. NO PVDF & PVC Degass Head Pumps See www.wqa.org for certification parameters

### WET END MATERIALS

- GFPPL Pump Head & Fittings Great for use with most chemicals and applications such as cooling tower treatment.
- PVDF Pump Head & Fittings Great for use with corrosive chemicals and applications such as pH control.
- PVC Pump Head & Fittings Great for use with gassing chemicals such as sodium hypochlorite and applications such as water disinfection.
- 316 SS Pump Head & Fittings Great for harsh chemicals and applications such as Oil & Gas.

### **CONNECTIONS**

- Connections sizes are dependent on pumps GPH/LPH.
- Tubing connections in 0.25" ID x 0.38" OD.
- Degas Head pumps have tubing connection of 0.25" ID x 0.38" OD.
- Piping connections in either 0.25".
- Metric connections available in G 1/2 A threads, 4 mm ID x 6 mm OD, or 9 mm ID x 12 mm OD.



#### PULSAFEEDER.COM

www.novatech-usa.com Tel: 1 (866) 433-6682



### <sup>19</sup> PULSATRON SERIES A PLUS ELECTRONIC METERING PUMPS

### **ADVANTAGES**

- Highly Reliable timing circuit.
- Circuit Protection against voltage and current upsets.
- Solenoid Protection by thermal overload with auto reset.
- Water Resistant, for outdoor and indoor applications.
- Internally Dampened To Reduce Noise, very acceptable for household installations.

### **FEATURES & BENEFITS**

- Automatic Control, available with external pace with auto/ manual selection or external pacing, with stop function.
- Manual Control by on-line adjustable stroke rate and stroke length.
- Guided Ball Check Valve System, to reduce back flow and enhance outstanding priming characteristics.
- Safe & Easy Priming with durable leak-free bleed valve assembly (standard).
- 2000:1 turndown control (S2, S3 & S4 sizes only).

### **APPLICATIONS**

- Water Treatment
- Wastewater Treatment
- Water Conditioning
- Food & Beverage
- Chemical Feed
- Automotive

### SERIES A PLUS

MODEL	Capacity Nominal (Max)			Pressure (Max)	
WODEL	GPH	GPD	LPH	PSIG	BAR
LBC2	0.25	6	0.9	250	17
LB02	0.25	6	0.9	150	10
LBC3	0.42	10	1.6	250	17
LB03	0.50	12	1.9	150	10
LB04	1.00	24	3.8	100	7
LB64	1.25	30	4.7	100	7
LBC4	2.00	48	7.6	50	3.3
LBS2	0.50	12	1.9	250	17
LBS3	1.38	33	5.2	150	10
LBS4	2.42	58	9.1	100	7



### **CONTROLS**

- Manual On/Off: Used for simple metering applications.
- External Pace / Auto / Manual Switch: When the application requires the metering pumps speed to be controlled by a contacting Water meter with a manual override.
- External / Remote Pacing with Stop: When the application requires the metering pumps speed to be controlled by a contacting Water meter and a remote stop signal.
- Stop Function: When the application requires the metering pump to be stopped remotely such as with a liquid level switch of PLC.
- 2000:1 Turndown: Available on S2, S3 and S4 models only.



Distributed by: Nova-Tech International Inc

#### **PULSAFEEDER.COM**

www.novatech-usa.com Tel: 1 (866) 433-6682

Reproducibility:			+/- 3% at maximum capacity	
Viscosity Max Centipoise:			1,000 CPS	
Stroke Frequency Ma	ax Strokes Pe	er Minute:		
LBS2, S3, S4			125 SPM	
LBC2, C3, 02, 03, 04,	64, C4		250 SPM	
Stroke Frequency Tu	ırn-Down Rat	io:	10:1 / 100:1 by	Model
Stroke Length Turn-I	Down Ratio:		10:1	
Dower Innut			115 VAC / 50-60	) Hz / 1 ph
Power Input:			230 VAC / 50-60	) Hz / 1 ph
Average Current Dra	w:			
@ 115 VAC; Amps:			0.6 Amps	
@ 230 VAC; Amps:			0.3 Amps	
Peak Input Power:			130 Watts	
Average Input Power	r @ Max SPM		50 Watts	
Approvals:			Conforms to ANSI/NSF STD. 50	
	Tubing	1/4" ID X 3/8" C	D	1/4" ID X 3/8" OD
Connections:	Tubing	3/8" ID X 1/2" C	DD (LBC4 Only)	
	Piping	1/4" FNPT		1/4" FNPT
0	GPH	0.25 to 2		0.5 to 2.42
Capacity Nominal (Max.):	GPD	6 to 48		12 to 58
LPH		0.9 to 7.6		1.9 to 9.14



20 //////

3.3 to 17 BAR

### **APPROVALS**



### WET END MATERIALS

- GFPPL Pump Head & Fittings Great for use with most chemicals and applications such as cooling tower treatment.
- PVDF Pump Head & Fittings Great for use with corrosive chemicals and applications such as pH control.
- PVC Pump Head & Fittings Great for use with gassing chemicals such as sodium hypochlorite and applications such as water disinfection.
- 316 SS Pump Head & Fittings Great for harsh chemicals and applications such as Oil & Gas.

### **CONNECTIONS**

- Connections sizes are dependent on pumps GPH/LPH.
- Tubing connections in 0.25" ID x 0.38" OD, 0.38" ID x 0.50" OD.
- Quick Prime tubing connections in 0.25" ID x 0.38" OD.
- Degas Head pumps have tubing connection of 0.25" ID x 0.38" OD.
- Piping connections in either 0.25" or 0.50" FNPT.
- Metric connections available in G 1/2 A threads, 4 mm ID x 6 mm OD, 9mm ID x 12 mm OD, or 6 mm ID x 8 mm OD for Degas Head connections.



#### PULSAFEEDER.COM

www.novatech-usa.com Tel: 1 (866) 433-6682



### PULSATRON SERIES T7 ELECTRONIC METERING PUMPS

### **ADVANTAGES**

- Complete Timer Control in one unique package.
- Solid State 7 Day Electronic Timer.
- Circuit Protection against voltage and current upsets.
- Solenoid Protection by thermal overload with auto reset.
- Water Resistant, for outdoor and indoor applications.

### **FEATURES & BENEFITS**

- Manual Control by on-line adjustable stroke length.
- Guided Ball Check Valve System, to reduce back flow and enhance outstanding priming characteristics.
- Safe & Easy Priming with durable leak-free bleed valve assembly (standard).

### **APPLICATIONS**

- Water Treatment
- Wastewater Treatment
- Water Conditioning
- Food & Beverage
- Chemical Feed
- Automotive

### **SERIES T7**

MODEL	Capacity	Nominal (I	Max) Pressure (Max)		
WODEL	GPH	GPD	LPH	PSIG	BAR
LC13	0.50	12	1.9	100	7
LC14	1.00	24	3.8	100	7
LC64	1.25	30	4.7	100	7



### **CONTROLS**

- Manual On/Off: Used for simple metering applications.
- Program up to 8 On/Off Events Per Day. Timed events can be set to run any day of the week in a 7-day cycle.



Distributed by: Nova-Tech International Inc

#### **PULSAFEEDER.COM**



Reproducibility:			+/- 3% at maximum capacity	
Viscosity Max Centi	poise:		1,000 CPS	
Stroke Frequency Ma	ax Strokes Pe	er Minute:	125 SPM	
Stroke Length Turn-I	Down Ratio:		10:1	
Power Input:			15 VAC / 50-60 Hz / 1 ph	
Power input.	Power input:		230 VAC / 50-60 Hz / 1 ph	
Average Current Draw:				
@ 115 VAC; Amps:		0.6 Amps		
@ 230 VAC; Amps:			0.3 Amps	
Approvals:			Conforms to ANSI/NSF STD. 50	
Connections:	Tubing	1/4" ID X 3/8" OD		
Capacity Nominal (Max.): GPD		0.5 to 2		
		1.9 to 7.6		
		0.9 to 7		



### **APPROVALS**



### WET END MATERIALS

- GFPPL Pump Head & Fittings Great for use with most chemicals and applications such as cooling tower treatment.
- PVDF Pump Head & Fittings Great for use with corrosive chemicals and applications such as pH control.
- PVC Pump Head & Fittings Great for use with gassing chemicals such as sodium hypochlorite and applications such as water disinfection.
- 316 SS Pump Head & Fittings Great for harsh chemicals and applications such as Oil & Gas.

### **CONNECTIONS**

- Connections sizes are dependent on pumps GPH/LPH.
- Tubing connections in 0.25" ID x 0.38" OD.
- Quick Prime tubing connections in 0.25" ID x 0.38" OD.
- Degas Head pumps have tubing connection of 0.25" ID x 0.38" OD.
- Metric connections available in 4 mm ID x 6 mm OD, 9mm ID x 12 mm OD, or 6 mm ID x 8 mm OD for Degas Head connections.



#### PULSAFEEDER.COM

www.novatech-usa.com Tel: 1 (866) 433-6682



#### <sup>mmmm 23</sup> PULSATRON SERIES C PLUS ELECTRONIC METERING PUMPS

### **ADVANTAGES**

- Highly Reliable timing circuit.
- Circuit Protection against voltage and current upsets.
- Solenoid Protection by thermal overload with auto reset.
- Water Resistant, for outdoor and indoor applications.
- Internally Dampened To Reduce Noise, very acceptable for household installations.

### **FEATURES & BENEFITS**

- Automatic Control, available with external pace with auto/manual selection or external pacing, with prime button.
- Manual Control by on-line adjustable stroke rate and stroke length.
- Guided Ball Check Valve System, to reduce back flow and enhance outstanding priming characteristics.
- Safe & Easy Priming with durable leak-free bleed valve assembly (standard).

### **APPLICATIONS**

- Water Treatment
- Wastewater Treatment
- Water Conditioning
- Food & Beverage
- Chemical Feed
- Automotive

### SERIES C PLUS

MODEL	Capacity	Nominal (I	Pressure (Max)		
MODEL	GPH	GPD	LPH	PSIG	BAR
LD02	0.25	6	0.9	80	5.6
LD03	0.50	12	1.9	80	5.6
LD04	1.00	24	3.8	80	5.6
LD54	1.25	30	4.7	80	5.6

### **CONTROLS**

- Manual On/Off: Used for simple metering applications.
- External Pace / Auto / Manual Switch: When the application requires the metering pumps speed to be controlled by a contacting Water Meter with a manual override.
- External / Remote Pacing with Prime Button: When the application requires the metering pumps speed to be controlled by a contacting Water Meter with a momentary override switch for priming.
- Stop Function: When the application requires the metering pump to be stopped remotely such as with a liquid level switch or PLC.



Distributed by: Nova-Tech International Inc

#### **PULSAFEEDER.COM**



Reproducibility:		+/- 3% at maximum capacity		
Viscosity Max Centi	poise:		1,000 CPS	
Stroke Frequency M	ax Strokes Pe	er Minute:	125 SPM	
Stroke Frequency Tu	ırn-Down Rat	io:	10:1	
Stroke Length Turn-	Down Ratio:		10:1	
Dowor Input			115 VAC / 50-60 Hz / 1 ph	
Power Input:			230 VAC / 50-60 Hz / 1 ph	
Average Current Dra	w:			
@ 115 VAC; Amps:			0.6 Amps	
@ 230 VAC; Amps:			0.3 Amps	
Peak Input Power:			130 Watts	
Average Input Power	r @ Max SPM		50 Watts	
Approvals:			Conforms to ANSI/NSF STD. 50	
	Tubing	1/4" ID X 3/8" C	D	
Connections:		3/8" ID X 1/2" C	D	
	Piping	1/4" FNPT		
0	GPH 0.25 to 1.25			
Capacity Nominal (Max.):	GPD	6 to 30		
	LPH	0.9 to 4.7		





### **APPROVALS**



### WET END MATERIALS

- GFPPL Pump Head & Fittings Great for use with most chemicals and applications such as cooling tower treatment.
- PVDF Pump Head & Fittings Great for use with corrosive chemicals and applications such as pH control.
- PVC Pump Head & Fittings Great for use with gassing chemicals such as sodium hypochlorite and applications such as water disinfection.
- 316 SS Pump Head & Fittings Great for harsh chemicals and applications such as Oil & Gas.

### **CONNECTIONS**

- Connections sizes are dependent on pumps GPH/LPH.
- Tubing connections in 0.25" ID x 0.38" OD.
- Quick Prime tubing connections in 0.25" ID x 0.38" OD.
- Degas Head pumps have tubing connection of 0.25" ID x 0.38" OD.
- Piping connections in either 0.25" FNPT.
- Metric connections available in G 1/2 A threads, 4 mm ID x 6 mm OD, 9mm ID x 12 mm OD, or 6 mm ID x 8 mm OD for Degas Head connections.



#### PULSAFEEDER.COM

www.novatech-usa.com Tel: 1 (866) 433-6682



#### PULSATRON SERIES C ELECTRONIC METERING PUMPS

#### 25

### **ADVANTAGES**

- Highly Reliable timing circuit.
- Circuit Protection against voltage and current upsets.
- Solenoid Protection by thermal overload with auto reset.
- Water Resistant, for outdoor and indoor applications.
- Internally Dampened To Reduce Noise, very acceptable for household installations.

### **FEATURES & BENEFITS**

- Automatic Control, available with external pace with auto/manual selection or external pacing, with prime button.
- Manual Control by on-line adjustable stroke length.
- Guided Ball Check Valve System, to reduce back flow and enhance outstanding priming characteristics.
- Safe & Easy Priming with durable leak-free bleed valve assembly (standard).

### **APPLICATIONS**

- Water Treatment
- Wastewater Treatment
- Water Conditioning
- Food & Beverage
- Chemical Feed
- Automotive

SERIES C					
MODEL	Capacity	Nominal (I	Max)	ax) Pressure (Max)	
MODEL	GPH	GPD	LPH	PSIG	BAR
LC02	0.25	6	0.9	80	5.6
LC03	0.50	12	1.9	80	5.6
LC04	1.00	24	3.8	80	5.6
LC54	1.25	30	4.7	80	5.6

### CONTROLS

- Manual On/Off: Used for simple metering applications.
- External Pace / Auto / Manual Switch: When the application requires the metering pumps speed to be controlled by a contacting Water Meter with a manual override.
- External / Remote Pacing with Prime Button: When the application requires the metering pumps speed to be controlled by a contacting Water Meter with a momentary override switch for priming.
- Stop Function: When the application requires the metering pump to be stopped remotely such as with a liquid level switch of PLC.



Distributed by: Nova-Tech International Inc

#### **PULSAFEEDER.COM**



Reproducibility:       +/- 3% at maximum capacity         Viscosity Max Centipoise:       1,000 CPS         Stroke Frequency Max Strokes Per Minute:         Stroke Length Turn-Down Ratio:       10:1         Power Input:       115 VAC / 50-60 Hz / 1 ph         230 VAC / 50-60 Hz / 1 ph       230 VAC / 50-60 Hz / 1 ph         Average Current Draw:       0.6 Amps         @ 115 VAC; Amps:       0.6 Amps         @ 230 VAC; Amps:       0.3 Amps         Peak Input Power:       130 Watts         Average Input Power:       50 Watts         Approvals:       Conforms to ANSI/NSF STD. 50         Piping       1/4" ID X 3/8" OD         Connections:       Tubing       1/4" FNPT         GPH       0.25 to 1.25         GPD       6 to 30         LPH       0.9 to 4.7					
Stroke Frequency Max Strokes Per Minute:       125 SPM         Stroke Length Turn-Down Ratio:       10:1         Power Input:       115 VAC / 50-60 Hz / 1 ph         Average Current Draw:       230 VAC / 50-60 Hz / 1 ph         @ 115 VAC; Amps:       0.6 Amps         @ 230 VAC; Amps:       0.3 Amps         Peak Input Power:       130 Watts         Average Input Power:       50 Watts         Approvals:       Conforms to ANSI/NSF STD. 50         Piping       1/4" ID X 3/8" OD         Capacity       GPH       0.25 to 1.25         Mominal (Max.):       GPD       6 to 30	Reproducibility:			+/- 3% at maximum capacity	
Stroke Length Turn-Down Ratio:       10:1         Power Input:       115 VAC / 50-60 Hz / 1 ph         Average Current Draw:       230 VAC / 50-60 Hz / 1 ph         @ 115 VAC; Amps:       0.6 Amps         @ 230 VAC; Amps:       0.3 Amps         Peak Input Power:       130 Watts         Average Input Power:       50 Watts         Approvals:       Conforms to ANSI/NSF STD. 50         Piping       1/4" ID X 3/8" OD         Capacity       GPH       0.25 to 1.25         Mominal (Max.):       GPD       6 to 30	Viscosity Max Centipoise:		1,000 CPS		
Power Input:         115 VAC / 50-60 Hz / 1 ph           230 VAC / 50-60 Hz / 1 ph         230 VAC / 50-60 Hz / 1 ph           Average Current Draw:         0.6 Amps           @ 115 VAC; Amps:         0.6 Amps           @ 230 VAC; Amps:         0.3 Amps           Peak Input Power:         130 Watts           Average Input Power @ Max SPM:         50 Watts           Approvals:         Conforms to ANSI/NSF STD. 50           Connections:         Tubing         1/4" ID X 3/8" OD           Piping         1/4" FNPT           GPH         0.25 to 1.25           GPD         6 to 30	Stroke Frequency Ma	ax Strokes Pe	er Minute:	125 SPM	
230 VAC / 50-60 Hz / 1 ph         Average Current Draw:         @ 115 VAC; Amps:       0.6 Amps         @ 230 VAC; Amps:       0.3 Amps         Peak Input Power:       130 Watts         Average Input Power @ Max SPM:       50 Watts         Approvals:       Conforms to ANSI/NSF STD. 50         Tubing       1/4" ID X 3/8" OD         Piping       1/4" FNPT         GPH       0.25 to 1.25         GPD       6 to 30	Stroke Length Turn-I	Down Ratio:		10:1	
Average Current Draw:       0.6 Amps         @ 115 VAC; Amps:       0.6 Amps         @ 230 VAC; Amps:       0.3 Amps         Peak Input Power:       130 Watts         Average Input Power @ Max SPM:       50 Watts         Approvals:       Conforms to ANSI/NSF STD. 50         Connections:       Tubing       1/4" ID X 3/8" OD         Piping       1/4" FNPT         GPH       0.25 to 1.25         GPD       6 to 30	Power Input:			115 VAC / 50-60 Hz / 1 ph	
@ 115 VAC; Amps:       0.6 Amps         @ 230 VAC; Amps:       0.3 Amps         Peak Input Power:       130 Watts         Average Input Power @ Max SPM:       50 Watts         Approvals:       Conforms to ANSI/NSF STD. 50         Connections:       Tubing       1/4" ID X 3/8" OD         Piping       1/4" FNPT         GPH       0.25 to 1.25         GPD       6 to 30				230 VAC / 50-60 Hz / 1 ph	
@ 230 VAC; Amps:       0.3 Amps         Peak Input Power:       130 Watts         Average Input Power @ Max SPM:       50 Watts         Approvals:       Conforms to ANSI/NSF STD. 50         Connections:       Tubing       1/4" ID X 3/8" OD         Piping       1/4" FNPT         GPH       0.25 to 1.25         GPD       6 to 30	Average Current Dra	w:			
Peak Input Power:         130 Watts           Average Input Power @ Max SPM:         50 Watts           Approvals:         Conforms to ANSI/NSF STD. 50           Connections:         Tubing         1/4" ID X 3/8" OD           Piping         1/4" FNPT           GPH         0.25 to 1.25           GPD         6 to 30	@ 115 VAC; Amps:			0.6 Amps	
Average Input Power @ Max SPM:       50 Watts         Approvals:       Conforms to ANSI/NSF STD. 50         Connections:       Tubing       1/4" ID X 3/8" OD         Piping       1/4" FNPT         GPH       0.25 to 1.25         GPD       6 to 30	@ 230 VAC; Amps:			0.3 Amps	
Approvals:         Conforms to ANSI/NSF STD. 50           Connections:         Tubing         1/4" ID X 3/8" OD           Piping         1/4" ID X 1/2" OD           Piping         1/4" FNPT           GPH         0.25 to 1.25           GPD         6 to 30	Peak Input Power:			130 Watts	
Connections:         Tubing         1/4" ID X 3/8" OD           Piping         3/8" ID X 1/2" OD           Piping         1/4" FNPT           GPH         0.25 to 1.25           GPD         6 to 30	Average Input Power	r @ Max SPM	:	50 Watts	
Connections:Tubing3/8" ID X 1/2" ODPiping1/4" FNPTCapacity Nominal (Max.):GPH0.25 to 1.25	Approvals:			Conforms to ANSI/NSF STD. 50	
Connections:         3/8" ID X 1/2" OD           Piping         1/4" FNPT           GPH         0.25 to 1.25           Mominal (Max.):         GPD		Tubing	1/4" ID X 3/8" OD		
Capacity Nominal (Max.): GPD GPD Gto 30	Connections:	Tubing	3/8" ID X 1/2" OD		
Capacity Nominal (Max.): GPD 6 to 30	Piping 1/4" FNPT				
Nominal (Max.): 610 810 30			0.25 to 1.25		
LPH 0.9 to 4.7		GPD	6 to 30		
	(max.).	LPH	0.9 to 4.7		



### WET END MATERIALS

- GFPPL Pump Head & Fittings Great for use with most chemicals and applications such as cooling tower treatment.
- PVDF Pump Head & Fittings Great for use with corrosive chemicals and applications such as pH control.
- PVC Pump Head & Fittings Great for use with gassing chemicals such as sodium hypochlorite and applications such as water disinfection.
- 316 SS Pump Head & Fittings Great for harsh chemicals and applications such as Oil & Gas.

### CONNECTIONS

- Connections sizes are dependent on pumps GPH/LPH.
- Tubing connections in 0.25" ID x 0.38" OD, 0.38" ID x 0.50" OD.
- Quick Prime tubing connections in 0.25" ID x 0.38" OD.
- Degas Head pumps have tubing connection of 0.25" ID x 0.38" OD.
- Metric connections available in 4 mm ID x 6 mm OD, 6mm ID x 8 mm OD, or 6 mm ID x 8 mm OD for Degas Head connections.



# 





#### **PULSAFEEDER.COM**

www.novatech-usa.com Tel: 1 (866) 433-6682



Tel: 1 (866) 433-6682

26 //////



**BLACK DISCHARGE TUBING Commonly used for outdoor** applications because of its UV resistance. Standard tubing breaks down quickly in direct sunlight.



Use with PVDF head and harsh chemicals

### PULSATRON OPTIONAL ACCESSORIES

### **FIVE FUNCTION VALVE**



- Back Pressure: Maintains output reproducibility and allows metering into atmospheric discharge.
- Anti-Siphon: Prevents siphoning through the pump when point of injection is lower than the pump or into the suction line of another pump. Rated at total vacuum.
- Air Bleed: Used during priming to manually remove air from the pump head.
- Discharge Drain: Depressurize pump discharge line without loosening tubing or fittings. Protects the operator from chemical exposure.

### FIVE FUNCTION DEGAS VALVE



- De-Gas: Bypass gasses and fluid during normal pump operation. Allows for the constant removal of gases that would otherwise "air bind" the pump
- Back Pressure: Maintains output reproducibility and allows metering into atmospheric discharge.
- · Anti-Siphon: Prevents siphoning through the pump when point of injection is lower than the pump or into the suction line of another pump. Rated at total vacuum.
- Air Bleed: Used during priming to manually remove air from the pump head.
- Discharge Drain: Depressurize pump discharge line without loosening tubing or fittings. Protects the operator from chemical exposure.

# **DID YOU KNOW?**

Pulsafeeder wants to make your chemical processing system as easy and efficient for you as possible. If there is something you need for your application and we do not offer please let us know we may be able to supply it.





3

#### PULSAFEEDER.COM



### **INTEGRATED TANK SYSTEMS**

#### **ADVANTAGES**

- High density UV resistant translucent polyethylene (PE).
- 15 gallon capacity with 5 gal increments.
- Low level indicator allows visual monitoring of chemicals without opening the tank.
- Tight fitting child proof lid keeps the chemical free of contaminants and protects the surrounding area from chemical fumes.
- System consists of chemical tank with lid, bulkhead fittings, liquid level indicator, float assembly and feeder mounting hardware.



#### **DEGASSING HEAD**

### **ADVANTAGES**

- The solution to pumping gas producing chemicals such as hydrogen peroxide or high strength sodium hypochlorite.
- Allows air to be vented from the pump head while minimizing the return fluid volume.
- Prevents the pump from losing its prime due to gas build up.
- Available on all PULSAtron pumps with volumes up to 44 GPD & pressures up to 150PSI.
- Available with the wet-end codes VVC9, VHC9, VTC9, KTC9 and KVC9.





#### **PULSAFEEDER.COM**

www.novatech-usa.com Tel: 1 (866) 433-6682



Tel: 1 (866) 433-6682

28 .....

#### <sup>29</sup> BLACKLINE SERIES MD MECHANICAL DIAPHRAGM PUMPS

### **ADVANTAGES**

- Motor driven, spring return mechanical diaphragm.
- Precise and accurate metering control.
- Reproducible to within ± 2% of maximum capacity.
- Diaphragm designed for 20,000 hours of duty with an integrated safety ring.
- Diaphragms flat surface delivers plunger like performance.
- Oil bath design keeps internals lubricated to maximize pump life.
- Oversized spring return maximizes suction lift capacity even with high viscosity fluid.
- Worm drive transfers motor rotational energy efficiently and quietly.

### **APPLICATIONS**

- Water & Wastewater
- Pulp & Paper
- Automotive
- Chemical Process
- Metal Process
- Power Generation

### SERIES MD

	Capacity Nominal (Max)			Pressure (Max)	
MODEL	GPH	LPH	SPM	PSIG	BAR
MD1A	7	26	84	150	10
MD1B	14	53	60	150	10
MD1C	22	83	84	150	10
MD1D	29	110	116	150	10
MD1E	35	132	138	150	10
MD2F	59	223	84	90	6
MD2J	79	299	118	90	6
MD2K	98	371	138	75	5
MD3G	132	500	118	75	5

### **FEATURES & BENEFITS**

- Rugged double-sided PTFE faced, long life diaphragm.
- · Oil Lubricated Ball Bearings in anodized aluminum housing.
- Oil sight glass for quick and easy oil level check.
- Large, easy to access oil drain port.
- Manual micrometer style stroke adjustment.
- 10:1 turndown, up to 100:1 with VFD Vector drive.

### **OPTIONAL FEATURES**

- Variable frequency drive for automatic control.
- ATEX Group II, Category 3 Zone 2/22 for nonflammable liquids with proper motor selection.

### WET END MATERIALS

- GFPPL Pump Head & Fittings: Great for use with non-gassing chemicals and applications such as municipal water conditioning.
- PVDF Pump Head, Incoloy Seats & Hatelloy Balls: Great for high concentrations of sulfuric acid and applications such as municipal wastewater treatment.
- PVDF Pump Head & Fittings: Great for use with corrosive chemicals such as bromine and poly aluminum chloride and applications such as municipal water treatment.
- 316 SS Pump Head & Fittings: Great for harsh chemicals and applications such as Oil & Amines.



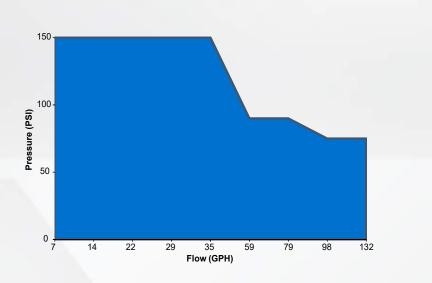
Distributed by: Nova-Tech International Inc

#### **PULSAFEEDER.COM**



#### SPECIFICATIONS Max. Flow Rate:

Max. Flow Rate:	132 GPH / 501 LPH
Max Pressure:	150 PSI / 10 BAR
Max. Stroke Frequency Strokes Per Minute:	60 - 138 SPM depending on model
Max. Liquid Temperature:	14°F to 104°F / -10°C to 40°C
Accuracy of Repeatability:	±2% at maximum capacity
Stroke Length Turndown Ratio:	10:1
Turndown Ratio:	10:1; 100:1 with VFD
Oil Capacity:	16.9 oz (0.5 L)
Connection:	NPT
	115 VAC / 60 Hz / 1 ph
Power Supply:	230 VAC / 50-60 Hz / 1 ph
	230 VAC / 50-60 Hz / 3 ph
Max Ambient Temperature:	14°F to 104°F / -10°C to 40°C





# APPROVALS

### MOTORS

- NEMA 56C and IEC 71 motors available.
- TEFC Totally enclosed fan cooled motors in 1P or 3P.
- 1/2 HP Explosion proof motor.
- Frame Ready no motor also available, so you power yourself.

### CONTROLS

• VFD - NEMA 4X / IP65 enclosure. Fully scalable 4-20mA, 0-10VDC signals, 100:1 turndown: When the applications requires the flexibility to adjust the pumps feed rate.



#### PULSAFEEDER.COM

www.novatech-usa.com Tel: 1 (866) 433-6682



#### **BLACKLINE PRO MECHANICAL DIAPHRAGM PUMPS**

### **ADVANTAGES**

- Motor driven, spring return mechanical diaphragm.
- Precise and accurate metering control.
- Reproducible to within ± 2% of maximum capacity.
- Diaphragm designed for 20,000 hours of duty with an integrated safety ring.
- Diaphragms flat surface delivers plunger like performance.
- Oil bath design keeps internals lubricated to maximize pump life.
- Oversized spring return maximizes suction lift capacity even with high viscosity fluid.
- Worm drive transfers motor rotational energy efficiently and quietly.

### **APPLICATIONS**

- Water & Wastewater
- Pulp & Paper
- Automotive
- Chemical Process
- Metal Process
- Power Generation

### **FEATURES & BENEFITS**

- 10 operating modes to fit any application: Constant, Batch, Pause-Work, Proximity, Analog mA, Analog Volt, PPM, Pause-Percent, MLQ, Pulse.
- Intuitive color coded display messages: Running, Warning and Alarm.
- Variable gearbox orientation from 0 90°.
- Backwards compatible possible installation on existing Blackline pump.
- Aluminum casing with IP65/NEMA4X enclosure protection.
- Ergonomical display clear and easy to read.
- User friendly JDS Jog-dial selector.
- 6 available connections: USB, Level, Proximity, Output, MODBUS, Input.

Available Through Select Distribution Only.

### SERIES MD

MODEL	Capacity	Nominal (I	Pressure (Max)		
	GPH	LPH	SPM	PSIG	BAR
MD1A	7	26	84	150	10
MD1B	14	53	60	150	10
MD1C	22	83	84	150	10
MD1D	29	110	116	150	10
MD1E	35	132	138	150	10
MD2F	59	223	84	90	6
MD2J	79	299	118	90	6
MD2K	98	371	138	75	5
MD3G	132	500	118	75	5

### WET END MATERIALS

- GFPPL Pump Head & Fittings: Great for use with non-gassing chemicals and applications such as municipal water conditioning.
- PVDF Pump Head, Incoloy Seats & Hatelloy Balls: Great for high concentrations of sulfuric acid and applications such as municipal wastewater treatment.
- PVDF Pump Head & Fittings: Great for use with corrosive chemicals such as sulfuric acid and poly aluminum chloride and applications such as municipal water treatment.
- 316 SS Pump Head & Fittings: Great for harsh chemicals and applications such as Oil & Gas.



Distributed by: Nova-Tech International Inc

#### **PULSAFEEDER.COM**

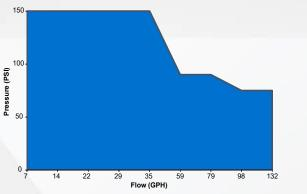


Max. Flow Rate:
Max Pressure:
Max. Stroke Frequency Strokes Per Minute:
Max. Liquid Temperature:
Max. Weight:
Precision:
Linearity:
Accuracy of Repeatability:
Max. Suction Lift:
Turndown Ratio:
Connection:
Sound Pressure @ 3.3 ft / 1 m:
Materials (Actuator, Casing, Motor):
Finishing (Actuator, Casing):
Max Power Consumption:
Oil Capacity:
Power Supply:
Frequency:
Operating Temperature:
Max Inrush Current:
Enclosure Class (Actuator Only):
Recommended Fuse:
USB Type:
Serial Communications:

132 GPH / 501 LPH
150 PSI /10 BAR
60 - 138 SPM depending on mode
14°F to 104°F / -10°C to 40°C
62 lbs / 28 kg
±1%
±5%
±3%
2 m
500:1
 NPT
<65 dbA
Aluminum
Electrophoretic deposition (EPD)
750 Watts
16.9 oz (0.5 L)
110-240 VAC - Universal
 50/60 Hz
14°F to 104°F / -10°C to 40°C
2.3 Amps (110V) - 5 Amps (230V)
IP65 / NEMA 4X
6.3 x 32 mm 8 Amps
USB 2.0 HOST
MODBUS - RS-485



# APPROVALS CE CUUS LISTED



### MOTORS

- NEMA 56C and IEC 71 motors available.
- TEFC Totally enclosed fan cooled motors.
- Explosion proof motor.

### CONTROLS

- 500:1 Turndown
- Allows for Modbus or other system communication functionality.



#### PULSAFEEDER.COM

www.novatech-usa.com Tel: 1 (866) 433-6682



### **ADVANTAGES**

- Reliable metering performance.
- Mixed fluid capable.
- Inherently degassing.
- Extended tube life.
- Rugged, sealed, all metal gear train.
- Metal bearing housing.
- Metallic gear box with gasket.
- Easy, tool less tube change-out.
- Self priming.
- Chemical resistant materials.
- Simple installation.

### **APPLICATIONS**


- Water Treatment
- Wastewater Treatment
- Water Conditioning
- Food & Beverage
- Chemical Feed
- Automotive

### SERIES XP

MODEL	Capacity Nominal (Max)			Pressure (Max)						
				"H" Tube		"L" Tube		"F" Tube		
	GPD	LPH	SPM	PSIG	BAR	PSIG	BAR	PSIG	BAR	
XP004	4	0.6	30	125	8.6	80	5.5	60	4.1	
XP007	7	1.1	50	125	8.6	80	5.5	60	4.1	
XP009	9	1.4	30	110	7.6	70	4.8	50	3.4	
XP014	14	2.3	30	100	5.9	50	3.4	40	2.8	
XP015	15	2.4	50	110	7.6	70	4.8	50	3.4	
XP023	23	3.6	50	100	5.9	50	3.4	40	2.8	
XP030	30	4.7	30	80	5.5	40	2.8			
XP050	50	7.9	50			40	2.8			
XP080	80	12.6	50			25	1.7			

### **FEATURES & BENEFITS**

- Fixed Rate Models.
- Adjustable Models.
- Three Input Models: Pulse Input, Flow Switch Activated, or Dry Contact.
- Timer Models.
- Duplex Models.



### CONTROLS

- Fixed: Simple and straight forward fixed rate pumps for water conditioning applications where economy and ease-of-use are required.
- Adjustable: 20:1 Turndown for enhanced flexibility.
- Pulse Input: Internal timer accepts pulses from a contacting head water meter. Adjustable to run pump from 0.1 to 1 sec., 0.2 to 10 sec., or from 1 to 60 sec. per pulse.
- Dry Contact: Activates pump upon closure of a dry contact switch, and deactivates when opened.
- Flow Switch: Activated when flow rate through flow switch reaches 1 GPM and deactivated when flow rate is less than 1 GPM.
- Timer: 7 Day 8 Event Electronic Timer.
- Duplex Head: Two pump heads to deliver twice the flow, or the rated flow of two different chemicals simultaneously.



### SPULSAFEEDER

Distributed by: Nova-Tech International Inc

#### PULSAFEEDER.COM

SPECIFICATIONS					
		On / Off Only			
		Dry Contact			
	Fixed Rate	Flow Switch Activated			
		7 Day - 8 Event Electronic Timer			
		Duplex Head			
Drive:		20:1 Turndown			
Dive.	Adjustable	Dry Contact Input			
	Aujustable	Flow Switch Activated			
		Duplex Head			
		0.1 to 1 Second			
	Pulse Input	0.2 to 10 Second			
		1 to 60 Second Timer			
Viscosity Max Centip	ooise:	300 CPS			
		115 VAC / 60 Hz / 1/6 Hp			
Power Input:		230 VAC / 50/60 Hz			
		230 VAC / 60 Hz			
Enclosure:		NEMA 3R / IP31 (in Horizontal Position)			
Temperature Limitat	ions:	104°F / 40°C			
Approvals:		Conforms to ANSI/NSF STD. 50			
	Norprene Low Pressure	1/4" or 3/8"			
Tube Fittings:	Norprene High Pressure	1/4" or 3/8"			
	Fluran	1/4" or 3/8"			
Capacity	GPD	4 to 80			
(Nominal Max.):	LPH	0.6 to 12.6			



PRESSURE 25 to 125 PSI 1.7 to 8.6 BAR

### **APPROVALS**







### **CONNECTIONS**

- Norprene tubing available in 0.25" or 0.38".
- Standard norprene tubing in Low Pressure ratings extend tube life.
- High pressure tubing meet demanding system requirements.
- Acid resistant fluran tubing in 0.25", for greater chemical compatibility. Does not include strainer and injector accessories.

### **SYSTEMS**

- 15 Gallon Tank.
- 35 Gallon Tank.
- 15 Gallon ITS System.



#### PULSAFEEDER.COM

www.novatech-usa.com Tel: 1 (866) 433-6682



#### **CHEM-TECH SERIES XPV PERISTALTIC PUMPS**

### **ADVANTAGES**

- Reliable metering performance.
- Mixed fluid capable.
- Inherently degassing.
- Extended tube life.
- Rugged, sealed, all metal gear train.
- Metal bearing housing.
- Metallic gear box with gasket.
- · Easy, tool less tube change-out.
- Self priming.
- Chemical resistant materials.
- Simple installation.

### **APPLICATIONS**

- Water Treatment
- Wastewater Treatment
- Water Conditioning
- Food & Beverage
- Chemical Feed
- Automotive

### SERIES XPV

MODEL	Capacity Nominal (Max)			Pressure (Max)						
				"H" Tube		"L" Tube		"F" Tube		
	GPD	LPH	SPM	PSIG	BAR	PSIG	BAR	PSIG	BAR	
XP008	8	1.3	65	125	8.6	80	5.5	60	4.1	
XP017	17	2.7	65	110	7.6	70	4.8	50	3.4	
XP033	33	5.2	65	100	5.9	50 <sup>1</sup>	3.4	40	3.4	
XP055	55	8.7	60	80	5.5	40 <sup>2</sup>	2.8			
XP100	100	15.8	60			25	1.7			

1. Max. flow rate is 15 GPD (2.4 LPH) with Fluran tube.

2. Max. flow rate is 28 GPD (4.4 LPH) with Fluran tube.

### **FEATURES & BENEFITS**

- Variable speed motor.
- Flow Totalization: Accurately reports the volume pumped at the touch of a button.
- Three Inputs:
  - Fully Scalable 4-20mA input.
  - Hall Effect input.
  - Contacting Head Water Meter input.
- Two Timers:
  - Cycle Timer: Run automatically at set intervals.
  - Daily Timer: Inject chemical based on days of the week.
- LCD Display: Simple, intuitive program selections and clearly displays operating parameters.
- Duplex Models.

### CONTROLS

 Variable: Allows a variety of choices of input signal types, and onboard timer programs to customize this pump to any application.



Distributed by: Nova-Tech International Inc

#### PULSAFEEDER.COM



# **SPECIFICATIONS**

Drive:		Variable Input	
		Duplex Head	
Viscosity Max Centip	ooise:	300 CPS	
Turn-Down Ratio:		100:1	
Power Input:		115 VAC / 60 Hz / 1/6 Hp	
		230 VAC / 50/60 Hz	
Enclosure:		NEMA 3R / IP31 (in Horizontal Position)	
Temperature Limitations:		104°F / 40°C	
Approvals:		Conforms to ANSI/NSF STD. 50	
	Norprene Low Pressure	1/4" or 3/8"	
Tube Fittings:	Norprene High Pressure	1/4" or 3/8"	
Fluran		1/4" or 3/8"	
Capacity	GPD	8 to 100	
(Nominal Max.):	LPH	1.3 to 15.8	

**GPD/LPH** 8 to 100 GPD 1.3 to 15.8 LPH



25 to 125 PSI 1.7 to 8.6 BAR

# **APPROVALS**





## **CONNECTIONS**

- Norprene tubing available in 0.25" or 0.38".
- Standard norprene tubing in Low Pressure ratings extend tube life.
- High pressure tubing meet demanding system requirements.
- Acid resistant fluran tubing in 0.25", for greater chemical compatibility. Does not include strainer and injector accessories.

#### **SYSTEMS**

- 15 Gallon Tank.
- 35 Gallon Tank.
- 15 Gallon ITS System.



#### PULSAFEEDER.COM

www.novatech-usa.com Tel: 1 (866) 433-6682



36 ///////

## **ADVANTAGES**

- Economical, consistent performance.
- Reliable metering performance.
- Sealed gear train.
- Easy tube change-out.
- Self priming.
- Chemical resistant materials.
- Simple installation.

# **APPLICATIONS**

- Water Treatment
- Wastewater Treatment
- Water Conditioning
- Food & Beverage
- Chemical Feed
- Automotive
- Pool & Spa

## SERIES 100

MODEL	Capacity Nominal (Max)		Pressure (Max)	
MODEL	GPD	LPH	PSIG	BAR
X003	3	0.47	100	7
X007	7	1.00	100	7
X015	15	2.34	100	7
X024	24	3.78	100	7
X030	30	4.72	100	7
X068	68	10.72	60	4
X100	100	15.76	60	4

#### **FEATURES & BENEFITS**

- Guided Quad Check Valve System.
- Feed Rate Control.
- Capable of a wide range of flows.
- Degassing Head: Top-mounted, one-way vent valve assembly evacuates gas bubbles from the pump head, providing for reliable operation. Perfect for off-gassing applications where economical, consistent performance is required.



# CONTROLS

 Fixed Rate Control: Adjustable Feed Rate for added flexibility in water conditioning applications.



Distributed by: Nova-Tech International Inc

#### PULSAFEEDER.COM



# **SPECIFICATIONS**


Viscosity Max Centipoise:		20 CPS	
Turn-Down Ratio:		10:1	
		115 VAC / 60 Hz	
Power Input:		230 VAC / 50 Hz	
		230 VAC / 60 Hz	
Temperature Limitations:		125°F / 51°C	
Approvals:		Conforms to ANSI/NSF STD. 50	
Tubing		0.44" ID x 0.50" OD	
Connections:	Tubing	0.38" ID x 0.38" OD	
Degas Head Tubing		0.38", 0.50", or 0.44" ID x 0.50" OD	
Capacity (Nominal Max.):	GPD	3 to 100	
	LPH	0.5 to 15.8	





# **APPROVALS**





# WET END MATERIALS

- PVC Pump Head & Fittings: Great for use in applications such as water conditioning.
- PVC Degassing Head: Great for use with gassing chemicals such as sodium hypochlorite and applications such as water conditioning.

# **CONNECTIONS**

- Connections sizes are dependent on pumps GPD/LPH.
- Tubing connections in 0.44" ID Suction x 0.50" OD Discharge, or 0.38" ID x 0.38" OD for both standard tubing or black discharge tubing.
- Degas Head pumps have tubing connection of 0.38", 0.50", or 0.44" ID x 0.50" OD.



#### PULSAFEEDER.COM

www.novatech-usa.com Tel: 1 (866) 433-6682







# APPROVALS

**ADVANTAGES** 

- Quick-release, twist-off, clear polycarbonate, acid-resistant head.
- Self-lubricating chemical resistant roller assembly.
- Durable, long-lasting tubing with no tube adjustment.
- Heavy duty shaded pole gear motor with lifetime lubrication.

# **APPLICATIONS**

- Water Treatment
- Swimming Pools
- Agriculture / Livestock
- Laundries
- Food Processing
- Residential Water Treatment
- Car Washes
- Photo Processors
- Metal Finishing
- Warewash



Distributed by: Nova-Tech International Inc

## **DOLPHIN SERIES PERISTALTIC PUMP**

# **FEATURES & BENEFITS**

- Thermal or impedance protected gear motor is safe, quiet and dependable.
- All metal gearing parts are heat-treated.
- Output shaft is supported by heavy duty bearings.
- Mounting pads and a built-in wall mounting bracket allows a choice of flat surface or wall mount installations.
- 10 minute solid state electric current interrupter.
- Conforms to ANSI/NSF STD. 50: Equipment for swimming pools, spas, hot tubs, and other recreational water facilities.



DOLPHIN SERIES				
UD10 MODEL	Capacity Nominal (Max)		Pressure (Max)	
	13.0 GPD	2.05 LPH	25 PSIG	1.72 BAR
UD10-XA-LSAUXXX	Norprene Tub	e		
UD10-XL-LSAUXXX	Norprene Tub	e, 230V / 50/60	Hz	
UD10-XA-LBAUXXX	Viton Tube			
UD10-XL-LBAUXXX	Viton Tube, 23	30V / 50/60 Hz		
UD10-XA-LLAUXXX	Black Norprer	ne Tube		
UD50 MODEL	Capacity Nor	minal (Max)	Pressure (Max)	
OD50 MODEL	60.0 GPD	9.46 LPH	25 PSIG	1.72 PSIG
UD50-XA-LSAUXXX	Norprene Tube			
UD50-XB-LSAUXXX	Norprene Tube, 230V / 50 Hz			
UD50-XA-LBAUXXX	Viton Tube			
UD50-XB-LBAUXXX	Viton Tube, 2	30V / 50 Hz		
UD50-XA-LLAUXXX	Black Norprene Tube			
Capacity Nominal (Ma		minal (Max)	Pressure (Ma	ax)
UD75 MODEL	97.0 GPD	15.3 LPH	25 PSIG	1.72 BAR
UD75-XA-LSAUXXX	Norprene Tube			
UD75-XB-LSAUXXX	Norprene Tube, 230V / 50 Hz			
UD75-XC-LSAUXXX	Norprene Tube, 230V / 60 Hz			
UD75-XA-LBAUXXX	Viton Tube			
UD75-XC-LBAUXXX	Viton Tube, 230V / 60 Hz			
UD50-XA-LLAUXXX	Black Norprene Tube			

# SPECIFICATIONS

Pump Head Materials	Chemical Resistant Resin	
Pump Head Tubing	Synthetic Rubber	
Injection Fitting (Std w/check vlv)	PVC	
Strainer	FPP	
Tubing	PE	
Pump Housing	Chemical Resistant Resin	
Power Input	115 VAC/60 HZ; 230 VAC/50-60 HZ	
Average Current Draw		
@ 115VAC Amps	UD10 = 0.42 Amps, UD50 = 0.62 Amps, UD75 = 0.72 Amps	
@ 230VAC Amps		
@ 60 Hz	UD10 = 0.30 Amps, UD50 = 0.34 Amps, UD75 = 0.36 Amps	
@ 50 Hz	UD10 = 0.35 Amps, UD50 = 0.40 Amps, UD75 = 0.42 Amps	
Approvals	Conforms to ANSI/NSF STD. 50	

#### PULSAFEEDER.COM

www.novatech-usa.com Tel: 1 (866) 433-6682



# **DOLPHIN SERIES**

#### **VSP SERIES PERISTALTIC PUMP**

#### **FEATURES & BENEFITS**

- Variable speed pump, engineered to dispense low volumes of chemical at exact amounts.
- Gearing is permanently lubricated to reduce pump maintenance.
- Output shaft is supported by heavy duty bearings.
- Continuous duty D.C. motor with electric control allows adjustment knob to decrease /increase the gear motor speed to regulate chemical metering.
- Mounting pads and a built-in wall mounting bracket allows a choice of flat surface or wall mount installations.



#### **VSP SERIES**

UVSP12 MODEL	Capacity Nominal (Max)		Pressure (Max)	
	12.0 GPD	1.89 LPH	25 PSIG	1.72 BAR
UVSP12XRLLAUXXX	120V 50/60 Hz			
UVSP20 MODEL	Capacity Nominal (Max) Pressure (Max)			
	20.0 GPD	3.15 LPH	25 PSIG	1.72 PSIG
UVSP20XRLLAUXXX	120V 50/60 Hz			
UVSP20XPLLAUXXX	24 VAC			

#### **SPECIFICATIONS**

Pump Head Materials	Chemical Resistant Resin		
Pump Head Tubing	Norprene		
Injection Fitting (Std w/check vlv)	PVC		
Strainer	FPP		
Tubing	PE		
Pump Housing	Chemical Resistant Resin		
Power Input	120 VAC/50/60 HZ; 24 VAC		
Max Ambient Temperature	104°F (40°C)		



#### **PULSAFEEDER.COM**

www.novatech-usa.com Tel: 1 (866) 433-6682



# 



# ADVANTAGES

- Quick-release, twist-off, clear polycarbonate, acid-resistant head.
- Self-lubricating chemical resistant roller assembly.
- Durable, long-lasting tubing with no tube adjustment.
- Heavy duty shaded pole gear motor with lifetime lubrication.

## APPLICATIONS

- Water Treatment
- Swimming Pools
- Agriculture / Livestock
- Laundries
- Food Processing
- Residential Water Treatment
- Car Washes
- Photo Processors
- Metal Finishing
- Warewash



#### MARC-O-MATIC SERIES 2400T PERISTALTIC METERING PUMPS

96 settings in 15 minute increments.

**2400T TIMER** 

24-hour mechanical timer.

#### **ADVANTAGES**

- Quick release twist off head.
- Self lubricating chemical resistant roller assembly.
- Durable, long lasting tubing with no tube adjustment.
- Impedance protected gear motor is safe, quiet and dependable.
- All metal gearing parts are heat-treated.
- Output shaft supported by heavy duty bearings.

# FEATURES & BENEFITS

- Programmable
- Prime push button for quick start up.
- Clear polycarbonate, acid resistant head.
- Mounting pads and a built-in wall mounting bracket allows a choice of flat surface or wall mount installations.



# 2400T SERIES

MODEL	Electrical	Controls Mechanical Timer	Tubing Material
UT24-XA-LTAUXXX	115V 60 Hz	24 Hour	Silicone Tube
UT24-XA-LBAUXXX	115V 60 Hz	24 Hour	Viton Tube

# **SPECIFICATIONS**

Pump Head Materials	Chemical Resistant Resin
Pump Head Tubing	Silicone or Viton
Injection Fitting (Std w/check vlv)	PVC
Strainer	FPP
Tubing	PE
Pump Housing	Chemical Resistant Resin
Power Input	115 VAC/60 HZ
Head Tubing	
2400T	0.125" ID x 0.38" OD
2400T PLUS	0.125" ID x 0.31" OD
Connections Tubing	0.17" ID x 0.25" OD
Max Ambient Temperature	104°F (40°C)

#### **PULSAFEEDER.COM**

www.novatech-usa.com Tel: 1 (866) 433-6682



# **APPLICATIONS**

- Grease Trap
- Swimming Pools
- Agriculture / Livestock
- Laundries
- Food Processing
- Car Washes
- Photo Processors



Distributed by: Nova-Tech International Inc

#### **2400T PLUS TIMER**

- 7 Day, 8 Event programmable timer.
- 8 on/off settings per day, available for daily or weekly programming.
- Programmable down to one-minute increments.
- Quartz driven time switch.
- Large LCD display showing time, day, switching programs, and program status with a manual override provided.
- Lithium battery provides minimum 5-year backup.



2400T PLUS SERIES			
MODEL	Electrical	Controls Programmable Timer	Tubing Material
UT24PXA-LTAUXXX	115V 60 Hz	7 Day 8 Event	Silicone Tube

# NOMINAL FEED RATE

Feed Rate	2400T	2400T PLUS
24 Hours	2.5 Gallon	
1 Hour	13.2 Ounce	
15 Minute	3.3 Ounce	
1 Minute	NA	0.22 Ounce





# APPROVALS

# **DID YOU KNOW?**

Mec-O-Matic 2400T and 2400T Plus were engineered to dispense low volumes of chemicals, detergents, liquid enzymes, fragrances and bio-chemicals.



#### **PULSAFEEDER.COM**



#### **MICROVISION EX COOLING TOWER CONTROLLERS**

#### 43

# FEATURES & BENEFITS

- One-point calibration.
- Large easy to read color display.
- Install Wizard USB standard on all controllers to facilitate fast controller configuration.
- Up to 10 digital inputs.
- Optional 4-20 mA analog outputs and inputs.
- Dry contact alarm output.
- USB data logging is standard:
- Up to 2 years of data logging.
- Robust data logging capabilities for higher reliability.
- Ability to add second water meter for increased water efficiency and accurately calculate evaporation credits.
- eServiceReport compatible.
- Lockable front cover.
- Modbus BMS integration.



MicroVision EX controllers can be ordered with our without a panel and with pump mounts for easy out of the box mounting.



Distributed by: Nova-Tech International Inc

#### **ADVANTAGES**

- Easy installation Remotely configure your controller in minutes using Install Wizard..
- · Easy programming based on MicroVision simplicity.
- Toroidal conductivity probe. No need to recalibrate conductivity probe.
- · Customization relays, water meters inputs, reports and graphing.
- Unsurpassed reporting and graphing to help you do your job quickly and more accurately.
- Enhanced charting capabilities for representation of system parameters to track water treatment programs efficacy.
- Customizable timer programs without system reboot.
- Wide control range: 0 9,999 µS/cm.
- · Compact size saves space and reduces freight cost.
- Complete system right out of the box as MicroVision EX can be ordered with Modem Millie
- Two year warranty.



#### CONTROLS

#### **BLEED**

Solenoid valves, or motorized ball valves.

#### **PH AND ORP CONTROL**

· Pumps, solenoid valves, or motorized ball valves.

#### **UP TO 6 SELECTABLE TIMER RELAYS**

#### **PROGRAMMABLE TIMER MODES**

- Limit timer.
- Percent timer.
- % post bleed with limit timer.
- Water meter pulse timer.
- Biocide control timer, with pre-bleed, lockout, and conductivity minimum.
- 4-20mA input, conductivity, pH, or ORP set point control.
- Alarm output.

#### PULSAFEEDER.COM



#### **SPECIFICATIONS**

Enclosure	IP65
Temperature Range	122°F / 50°C
Power Supply	100 VAC – 240 VAC / 50/60Hz / 8A
Control Output	8 Amps max (3 Amps / Relay)
Display	Multicolor graphical LCD
Set Point Range	0 - 9,999 μS/cm; 0-14 pH; -2000 - + 2000mV
Set Point Types	Rising or Falling
Languages	English, Spanish, Portuguese
Maximum Temperature	122°F / 50°C
Flow Switch Activate Flow Rate	Approx. 1 GPM / 3.78 LPM
Conductivity Temp. Compensation Range	32°F - 122°F / 0°C - 50°C
Maximum Pressure	125 PSI (8.6 BAR)
Sensor Type	Toroidal Conductivity Standard industrial pH and ORP sensor PTSA (Pyxis or Little Dipper)
	Temperature Range Power Supply Control Output Display Set Point Range Set Point Types Languages Maximum Temperature Flow Switch Activate Flow Rate Conductivity Temp. Compensation Range Maximum Pressure

# **INSTALL WIZARD**

Makes configuring installation files error proof, customizable and fast.



#### FLOW METER INTEGRATION

Track total chemical fed into the system. Improve ROI of chemical controls. Enhance efficacy of treatment programs. **MODEL: MTR-GEAR-KIT** 

#### **APPROVALS**



## MICROVISION FX

MODEL	Control Parameters	Relays	Timers	Probes	4-20mA Inputs	4-20mA Outputs		PULSAlink Wa			
MVEC	Conductivity	4	3	1	0 to 1	0 to 1	6	N/A <sup>1</sup> / Pre-Installed <sup>2</sup>	2		
MVEC5	Conductivity	5	4	1	0 to 1	0 to 1	6	N/A <sup>1</sup> / Pre-Installed <sup>2</sup>	2		
MVECP	Conductivity and pH	8	6	2	0 to 2	0 to 4	10	Optional <sup>1</sup> / Pre-Installed <sup>2</sup>	6		
MVECO	Conductivity and ORP	8	6	2	0 to 2	0 to 4	10	Optional <sup>1</sup> / Pre-Installed <sup>2</sup>	6		
MVECPO	Conductivity, pH and ORP	8	5	3	0 to 2	0 to 4	10	Optional <sup>1</sup> / Pre-Installed <sup>2</sup>	6		

1. Models with "X" in  $11^{th}$  position of model number 2. Models with "E" in  $11^{th}$  position of model number

CE

## **PROBE TYPES**

- Toroidal conductivity sensor.
- pH probe.
- ORP probe.
- PTSA probe either Little Dipper or Pyxis.
- · Corrosion Sensors: Mild Steel & Copper.
- High pressure.

## **PULSALINK**

- Military-grade industry leading AES 256 encryption and security to prevent unauthorized access.
- · Multiple level security codes.
- Cloud based communications with iOS or Android app for live readings on the go.
- Customizable names for relays, water meters and inputs, synced to PULSAlink cloud, App and reports.
- Unsurpassed reporting and graphing to help you do your job quickly and more accurately.
- Enhanced charting capabilities for representation of system parameters to track water treatment programs efficacy.



#### PULSAFEEDER.COM

www.novatech-usa.com Tel: 1 (866) 433-6682



Tel: 1 (866) 433-6682

44 //



TOROIDAL SENSOR Factory calibrated, maintenance free, and reduced potential for fouling.

#### **ADVANTAGES**

- Large graphical display with large, easy to read font.
- Statistics screen with relay run time.

# FEATURES & BENEFITS

- Flow switch input.
- (3) drum level inputs.
- 4-20 mA isolated analog output.
- Dry contact alarm output.
- Battery backup.
- Selectable timer (limit, %, % post bleed with limit, and water meter).
- Dry contact/Hall effect water meter input.
- Dual biocide control.
- Bleed output supports solenoid valve or motorized ball valve.

#### 

• Solenoid valves, or motorized ball valves.

#### **FEED**

- Inhibitor.
- **BIOCIDES**
- Dual biocide with pre-bleed, lockout, inhibitor interface, and four programmable start times per biocide.









Distributed by: Nova-Tech International Inc

#### **MICROVISION CONDUCTIVITY CONTROLLER**



#### MICROVISION Panel Mount Relay & Flow Pump Sensor Inj Tees Voltage Strainer MODEL Power Assy Mount Tee & Rails Prewired **MVS1PA-XXX** 115V Y Ν Ν Ν Ν w/ pigtails MVS1PA-CZXXX 230V Υ Ν Ν Ν Ν Conduit Prewired **MVS1PD-XXX** 115V Y 3 Y Y 3 w/ pigtails MVS1PD-CZXXX 230V Y 3 Y Y 3 Conduit Pump **Non Panel Mount** Relay & Flow Sensor Inj Tees Voltage Strainer MODEL Power Assy Mount Tee & Rails MVS1XX-XXX 115V Conduit Ν Ν Ν Ν Ν MVS1XX-CZXXX 230V Conduit Ν Ν Ν Ν Ν Prewired **MVS1PX-XXX** 115V Ν Ν Ν Ν Ν w/ pigtails Prewired **MVS1PF-XXX** 115V Y Ν Ν Ν Ν w/ pigtails MVS1PF-CZXXX 230V Conduit Υ Ν Ν Ν Ν

CE approved, non-prewired models, or 230 VAC, change the end of the code from "-XXX" to "-CZXXX"

# **SPECIFICATIONS**

~	Enclosure	IP65 / NEMA 4X		
Ë	Temperature Range	122°F / 50°C		
	Power Supply	90 VAC – 240 VAC / 50/60Hz / 5A		
CONTOLL	Control Output	5 Amps max		
	Display	LCD		
ŏ	Set Point Range	0 - 9,999 μS/cm		
	Languages	English, Spanish, Portuguese		
	Maximum Temperature	122°F / 50°C		
	Flow Switch Activate Flow Rate	Approx. 1 GPM / 3.78 LPM		
	Conductivity Temp. Compensation Range	32°F - 122°F / 0°C - 50°C		
	Maximum Pressure	125 PSI (8.6 BAR)		
ĸ	Flow Switch Materials of Construction	PVC and Glass Filled Polypropylene		
ŝ	Sensor Type	Toroidal Conductivity		
SENSOR	Cable Length, Standard	15' / 4.5m		
٥ ۵	Cable Length, Maximum	100' / 30.5m		
	Thread Size	0.5" Standard Thread-Excludes Tee and Reducer		
	Maximum Outside Diameter	1.5" / 38mm-Excludes Tee and Reducer		
	Materials of Construction	Virgin Polypropylene		

#### PULSAFEEDER.COM



#### **MICROTRAC CONDUCTIVITY CONTROLLER**



#### **MICROTRAC**

MODEL	Voltage	Relay & Power	Panel & Flow
MTC1LTA-XXX	115V	Liquid-Tight	Panel & Flow Assembly
MTC1LTA-CZXXX	230V	Liquid-Tight	Panel & Flow Assembly
MTC1LTF-XXX	115V	Liquid-Tight	Flow Switch with 15' cable
MTC1LTF-CZXXX	230V	Liquid-Tight	Flow Switch with 15' cable
MTC1LTX-XXX	115V	Liquid-Tight	Standard (no flow switch)
MTC1LTX-CZXXX	230V	Liquid-Tight	Standard (no flow switch)
MTC1PTA-XXX	115V	Prewired w/ pigtails	Standard Panel & Flow Assembly
MTC1PTF-XXX	115V	Prewired w/ pigtails	Flow Switch with 15' cable
MTC1PTL-XXX	115V	Prewired w/ pigtails	No Panel & Flow Assembly
MTC1PTX-XXX	115V	Prewired w/ pigtails	Standard (no flow switch)
MTC1XTF-XXX	115V	Prewired & Liquid-Tights	Flow Switch with 15' cable
MTC1XTX-XXX 115V Prewired & Liquid-Tights		Prewired & Liquid-Tights	Standard (no flow switch)
	-		

All models have Sensor Tee

CE approved, non-prewired models, or 230 VAC, change the end of the code from "-XXX" to "-CZXXX"

#### **SPECIFICATIONS**

	Enclosure	IP65 / NEMA 4X		
<b>∝</b>	Temperature Range	122°F / 50°C		
Щ	Power Supply	90 VAC – 240 VAC / 50/60Hz / 5A		
CONTROLLE	Control Output	Line Voltage @ 240VA per Relay (2 Amps @ 120VAC)		
Ιz	Display	LCD		
8	Set Point Range	0 - 9,999 µS/cm		
	Set Point Differntial (Hystersis)	Fixed 5% below the set point		
	Languages	English, Spanish, Portuguese		
	Maximum Temperature	122°F / 50°C		
	Flow Switch Activate Flow Rate	Approx. 1 GPM / 3.78 LPM		
	Conductivity Temp. Compensation Range	32°F - 122°F / 0°C - 50°C		
	Maximum Pressure	125 PSI (8.6 BAR)		
R	Flow Switch Materials of Construction	PVC and Glass Filled Polypropylene		
SENSOR	Sensor Type	Toroidal Conductivity		
μ	Cable Length, Standard	15' / 4.5m		
S S	Cable Length, Maximum	100' / 30.5m		
	Thread Size	0.5" Standard Thread-Excludes Tee and Reducer		
	Maximum Outside Diameter	1.5" / 38mm-Excludes Tee and Reducer		
	Materials of Construction	Virgin Polypropylene		



#### PULSAFEEDER.COM

www.novatech-usa.com Tel: 1 (866) 433-6682



#### TOROIDAL SENSOR Factory calibrated, maintenance free, and reduced potential for fouling.

#### **ADVANTAGES**

- Toroidal conductivity sensor factory calibrated and maintenance free.
- Selectable rising or falling setpoint for open or closed loop control.

# FEATURES & BENEFITS

- Easy to use.
- No calibration required.
- Reduced potential for fouling.
- Easy Installation.
- Two year warranty.
- Large range: 0 9,999 μS/cm.
- Simple user interface.

#### CONTROLS TIMERS

- Water meter pulse timer.
- Percent timer.
- % post bleed timer.
- Limit timer.
- Alarm output.



#### **MICROVISION BOILER CONTROLLER**

## **ADVANTAGES**

- Reliable temperature compensated conductivity probe.
- 5 output relays with selectable timers.
- Scalable 4-20mA output to report conductivity.
- Hall-effect and pulse water meter inputs.
- Digital drum levels.
- Boiler interlock input.

## FEATURES & BENEFITS

- Designed for simplicity and reliability.
- Easy installation and ease of use.
- Increases energy efficiency.
- Reduces water consumption.
- Reduces manpower.
- Optimizes chemical utilization.
- Simple programming.
- · Heavy duty enclosure.

# **APPLICATIONS**

- Comfort Heat Process
- Industrial Boilers



Distributed by: Nova-Tech International Inc



# SYSTEM OUTPUTS

	Blowdown	Timer 1	Timer 2	Timer 3	Alarm/ Timer 4
Output Type	Relay 1	Relay 2	Relay 3	Relay 4	Dry Contact
28 Day		Х	Х	Х	Х
Pulse		X	X	X	X
Percent		X	X	X	X
Cycle		X	X	X	X
System Alarm					X
Programmable Inputs	Input 1	Input 2	Input 3	Input 4	Input 5
Drum Level		Х	X	Х	Х
Dry Contact Water Meter	Х	X	X	X	X
Hall Effect	Х				
Interlock					Х

#### **PULSAFEEDER.COM**

www.novatech-usa.com

Tel: 1 (866) 433-6682

# **MICROVISION BOILER**

Conduit MODEL	Voltage	System Options	Cable Length					
MVBXCHAS010-XXX	115V	100 psi maxTimed Sample- Solenoid vlv, orfice union w/plates	10 feet					
MVBXCHXS010-XXX	115V	Standard Contact Electrode	10 feet					
MVBXCHXS010-CZXXX	230V	Standard Contact Electrode	10 feet					
MVBXCHXH010-XXX	115V	442°F / 375 psi - H.T. & Press.	10 feet					
MVBXCHXR010-XXX	115V	3/4" Short style sensor & tee	10 feet					
MVBXCHXS025-XXX	115V	Standard Contact Electrode	25 feet					
MVBXCHXS025-CZXXX	230V	Standard Contact Electrode	25 feet					
MVBXCHXS050-XXX	115V	Standard Contact Electrode	50 feet					
MVBXCHXS075-XXX	115V	Standard Contact Electrode	75 feet					
MVBXCHXS075-CZXXX	230V	Standard Contact Electrode	75 feet					
Prewired w/ Pigtails MODEL	Voltage	System Options	Cable Length					
MVBXPHBS025-XXX	115V	250 psi max-Timed Sample- Motorized vlv, flow throttling vlv	25 feet					
MVBXPHXH010-XXX	115V	442°F / 375 psi - H.T. & Press.	10 feet					
MVBXPHXR010-XXX	115V	3/4" Short style sensor & tee	10 feet					
MVBXPHXS010-XXX 11		Standard Contact Electrode	10 feet					
MVBXPHXS025-XXX	115V	Standard Contact Electrode	25 feet					
MVBXPHXS050-XXX	115V	Standard Contact Electrode	50 feet					
MVBXPHXS150-XXX	115V	Standard Contact Electrode	150 feet					

CE approved, npn-prewired models, or 230 VAC, change the end of the code from "-XXX" to "-CZXXX".

# **SPECIFICATIONS**

СĽ	Enclosure	IP65 / NEMA 4X		
Щ	Power Supply	100 VAC – 240 VAC / 50/60Hz / 5A		
TROL	Control Output	5 Amps max - Prewired relay; 1 Amp per relay - Dry contact		
CONT	Display	LCD		
ŭ	Languages	English, Spanish, Portuguese		
	Maximum Temperature	392°F / 200°C		
	Maximum Pressure	250 PSI (17 BAR)		
С	High Temperature Model	442°F / 227°C		
Sol	High Pressure Model	375 PSI (25 BAR)		
SEN	Saturated Steam Max	210 PSI (14 BAR)		
S	Conductivity Range	0 to 20,000 µS/cm		
	Cell Constant and Temp Comp	1.0 PT - 100 RTD		
	Materials of Construction	316 SS and PEEK		



#### **PULSAFEEDER.COM**

www.novatech-usa.com Tel: 1 (866) 433-6682



#### **MICROVISION CONDENSATE CONTROLLER**

#### **ADVANTAGES**

- Condensate range 0 to 20 µS/cm.
- · Graphical display.
- Activates diverter valve.
- · Five digital inputs.
- Selectable sampling modes.
- 5 output relays with selectable timers.
- Scalable 4-20mA output to report condensate conductivity.
- · Hall-effect and pulse water meter inputs.
- Digital drum levels.
- · Boiler interlock input.



#### • Simple programming.

- Easy installation and easy to use.
- Reliable conductivity probe.
- · Heavy duty enclosure.



**MICROVISION CONDENSATE** 

MODEL	Power Wiring			
MVBXCHXC025-XXX	Conduit connections			
MVBXCHXC025-CZXXX	Conduit connections; 230V			
MVBXPHXC025-XXX	Prewired with pigtails			
PARTS & ACC	ESSORIES			
PART	Description			
CCBS-C-25	Condensate Probe Assembly w/ 25 ft Cable			
13-511-07-1	25 feet cable - Must be used with MicroVision Condensate Controller			
03-135-02	Tee, Iron Black, 0.75" NPT			

SYSTEM OUTPUTS								
	Blowdown	Timer 1	Timer 2	Timer 3	Alarm/ Timer 4			
Output Type	Relay 1	Relay 2	Relay 3	Relay 4	Dry Contact			
Limit		Х	Х	Х	X			
28 Day		Х	Х	Х	Х			
Pulse		Х	Х	Х	Х			
Percent		Х	Х	Х	Х			
Cycle		Х	Х	Х	X			
System Alarm					Х			
Programmable Inputs	Input 1	Input 2	Input 3	Input 4	Input 5			
Drum Level		Х	Х	Х	Х			
Dry Contact Water Meter	Х	Х	Х	Х	Х			
Hall Effect	Х							
Interlock					Х			

SPECIFICATIONS							
<b>≃</b>	Enclosure	IP65 / NEM	A 4X				
	Power Supply	100 VAC - 2	240 VAC / 50/60Hz / 5A				
CONTROLLER	Control Output	5 Amps max 1 Amp per r	< - Prewired relay; elay - Dry contact				
N	Display	LCD					
ŭ	Languages	English, Spanish, Portuguese					
	Sensor Type	Condensate Electrode					
	Cable Length	25 Feet Max cable is req	<ul> <li>K. (Use of the supplied uired)</li> </ul>				
SENSOR	Maximum Temperat	392°F / 200°C					
SN	Maximum Pressure	250 PSI (17 BAR)					
U III	Saturated Steam Max		210 PSI (14 BAR)				
	Conductivity Range		0 to 20 µS/cm				
	Cell Constant and T	emp Comp	K=0.1 - 100 RTD				
	Materials of Constru	uction	316 SS and PEEK				

## \*PULSAFEEDER

Distributed by: Nova-Tech International Inc

#### PULSAFEEDER.COM

www.novatech-usa.com

Tel: 1 (866) 433-6682



. Condensate MicroVision \*PULSAFEEDER

onductivity

Blowdown

Timer 1

Timer 2

#### **MICROVISION TIMER CONTROLLER**



# **MICROVISION TIMER**

MODEL	Panel & Flow
MVT1PA-XXX	Standard Panel and Flow Assembly
MVT1PF-XXX	Flow Assembly, No Panel
MVT1PX-XXX	No Panel and No Flow Assembly

# SYSTEM OUTPUTS

	Timer 1	Timer 2	Timer 3	Timer 4	Alarm/Timer 5			
Output Type	Relay 1	Relay 2	Relay 3	Relay 4	Dry Contact			
28 Day		X	Х	X	Х			
Pulse		X	X	X	Х			
Percent		X	Х	X	Х			
Cycle		X	X	X	Х			
System Alarm					Х			
Programmable Inputs	Input 1	Input 2	Input 3	Input 4	Input 5			
Drum Level	Х	х	Х	Х	Х			
Dry Contact Water Meter	Х	X	X	X	X			
Hall Effect	Х							
Flow					X			

# **SPECIFICATIONS**

Distributed by:

Nova-Tech International Inc

ER	Enclosure	IP65 / NEMA 4X
	Power Supply	90 VAC – 250 VAC / 50/60Hz / 5A
RO	Control Output	2 Amps max
NT	Display	LCD
ဗ	Languages	English
Ľ	Maximum Temperature	122°F / 50°C
SO	Flow Switch Activate Flow Rate	Approx. 1 GPM / 3.78 LPM
L L	Materials of Construction	PVC and Glass Filled Polypropylene
<u>v</u>	Maximum Pressure	125 PSI (8.6 BAR)

# PULSAFEEDER.COM

www.novatech-usa.com Tel: 1 (866) 433-6682

# **ADVANTAGES**

- Large graphical display.
- Statistics screen with relay run time.
- Battery backup.
- Five digital inputs.
- Timer #1 output supports solenoid valve or motorized valve for bleed control.

# FEATURES & BENEFITS

- Easy to use.
- Can be programmed in
- Pulse mode
- Percent mode
- 28 day biocide timer mode
- Cycle mode
- Easy installation.
- Two year warranty.
- Compact size saves space and freight charges.

#### CONTROLS PROGRAMMABLE INPUTS

- Drum level inputs.
- Water meter inputs.
- · Hall effect input.

#### **PROGRAMMABLE TIMERS**

- Output type.
- 28 day.
- Pulse.
- Percent.
- Cycle.
- System alarm.



# WATER METERS

## **ADVANTAGES**

- Efficient, accurate operation for potable and non-potable water applications
- Available in both totalizing & contacting head type
- Provides a dry contact or hall effect output proportional to flow
- Interface directly with both Pulsafeeder pumps and controllers
- Totalizing register dial records flow over a wide range with low head loss



- Residential Water Conditioning
- Potable Water

#### **BRASS LEAD-FREE - NSF 61 CERTIFIED**

- Municipal
- Industrial
- Heat Transfer Cooling Tower
- Boiler

#### BRASS

Non Potable Water

\*PULSAFEEDER

Distributed by: Nova-Tech International Inc

#### **PULSAFEEDER.COM**





#### LEAD FREE BRASS CONTACTING WATER METERS -COLD WATER

- NSF/ANSI 61 Certified
- 0.25 to 160 GPM
- 0.75" to 2" NPT Connection
- 0.1 to 100 GPC



# PLASTIC CONTACTING WATER METERS - COLD WATER

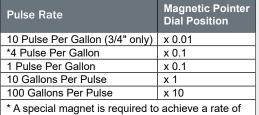
- NSF/ANSI 61 Certified
- .25 to 100 GPM
- 0.75" to 1.5 NPT Connection
- 0.1 to 10 GPC



#### BRASS CONTACTING WATER METERS -COLD WATER

- .5 to 160 GPM
- 0.75" to 2" NPT Connection
- 0.25 to 100 GPC

SPECIFICATIONS					
Multi-Jet					
Power	6mA at 12 Vdc	(Hall Effect Sense	or Only)		
Materials					
	Body Plastic or Eco-brass alloy				
	Internals	Engineered the	rmoplastic		
	Magnet Alnico				
	Fittings Lead-free tail piece				
Pulse Output					
	Sensor Totalizer Only Reed Switch Hall-effect Device				
	Max Current	N/A	20 mA	20 mA	
	Max Voltage N/A 24 Vdc or Vac 24 Vdc				
Cable Length	12' (4 m) standa	ard (2000' maxim	um run)		
Flow Rates		3/4"	1"	1.5"	2"
- Multi-Jet	Minimum	0.25	0.75	1.5	2
(GPM)*	Maximum	Maximum 20 50 100 160			160



\* A special magnet is required to achieve a rate of 4 pulses per gallon. It should be placed on the x.01 dial, with non-magnetic pointers on the remaining dials.



#### **PULSAFEEDER.COM**

www.novatech-usa.com Tel: 1 (866) 433-6682



#### WATER METER MODELS

NSF OI CERTIFIED LEAD FREE						
BRASS CO	BRASS CONTACTING WATER METERS - COLD WATER					
PART	Rating	<b>Connection Size</b>	Gallons Per Contact (GPC)			
MTR000-G	.25- 20 GPM	.50 NPT	Totalizer / Less Reed Switch			
MTR004-G	.25- 20 GPM	.50 NPT	1 GPC			
MTR100-G	.25- 20 GPM	.75" NPT	Totalizer / Less Reed Switch			
MTR101-G	.25- 20 GPM	.75" NPT	0.1 GPC			
MTR102-G	.25- 20 GPM	.75" NPT	0.25 GPC			
MTR103-G	.25- 20 GPM	.75" NPT	0.5 GPC			
MTR104-G	.25- 20 GPM	.75" NPT	1 GPC			
MTR107-G	.25- 20 GPM	.75" NPT	10 GPC			
MTR300-G	.75- 50 GPM	1" NPT	Totalizer / Less Reed Switch			
MTR301-G	.75- 50 GPM	1" NPT	0.1 GPC			
MTR302-G	.75- 50 GPM	1" NPT	0.25 GPC			
MTR304-G	.75- 50 GPM	1" NPT	1 GPC			
MTR307-G	.75- 50 GPM	1" NPT	10 GPC			
MTR310-G	.75- 50 GPM	1" NPT	100 GPC			
MTR400-G	1.5 - 100 GPM	1.5" NPT	Totalizer / Less Reed Switch			
MTR402-G	1.5 - 100 GPM	1.5" NPT	0.25 GPC			
MTR404-G	1.5 - 100 GPM	1.5" NPT	1 GPC			
MTR407-G	1.5 - 100 GPM	1.5" NPT	10 GPC			
MTR410-G	1.5 - 100 GPM	1.5" NPT	100 GPC			
MTR504-G	2 - 160 GPM	2" NPT	1 GPC			
MTR507-G	2 - 160 GPM	2" NPT	10 GPC			
MTR510-G	2 - 160 GPM	2" NPT	100 GPC			

#### **BRASS CONTACTING WATER METERS - COLD WATER**

PART	Rating	Connection Size	Gallons Per Contact (GPC)
MTR004	.5 - 30 GPM	.50" NPT	1 GPC
MTR100	.5 - 30 GPM	.50" NPT	Totalizer / Less Reed Switch
MTR200	.5 - 30 GPM	.75" NPT	Totalizer / Less Reed Switch
MTR201	.5 - 30 GPM	.75" NPT	0.1 GPC
MTR202	.5 - 30 GPM	.75" NPT	0.25 GPC
MTR203	.5 - 30 GPM	.75" NPT	0.50 GPC
MTR204	.5 - 30 GPM	.75" NPT	1 GPC
MTR207	.5 - 30 GPM	.75" NPT	10 GPC
MTR210	.5 - 30 GPM	.75" NPT	100 GPC
MTR300	.75 - 50 GPM	1" NPT	Totalizer / Less Reed Switch
MTR302	.75 - 50 GPM	1" NPT	0.25 GPC
MTR304	.75 - 50 GPM	1" NPT	1 GPC
MTR307	.75 - 50 GPM	1" NPT	10 GPC
MTR310	.75 - 50 GPM	1" NPT	100 GPC
MTR400	1.5 - 100 GPM	1.5" NPT	Totalizer / Less Reed Switch
MTR404	1.5 - 100 GPM	1.5" NPT	1 GPC
MTR407	1.5 - 100 GPM	1.5" NPT	10 GPC
MTR410	1.5 - 100 GPM	1.5" NPT	100 GPC
MTR510	2 - 160 GPM	2" NPT	100 GPC

# NSE 61 CERTIFIED I FAD FREE

- Sensor fastens to lens without removing top.
- Calibration plug seal wire for tamper evidence.
- Union end couplings for each service
- Factory set pulse rates.
- Changing pulse rate requires no special tools.
- Adjustable GPC (Tools required, see instruction manual for more details).



Distributed by: Nova-Tech International Inc

#### PULSAFEEDER.COM

www.novatech-usa.com

Tel: 1 (866) 433-6682

www.novatech-usa.com Tel: 1 (866) 433-6682

**GALLONS PER CONTACT** 0.1 to 100 GPC

> PRESSURE 150 PSI (10.6 BAR)

**TEMPERATURE** 105° F (40° C)

NSF 61 CERTIFIED					
PLASTIC CONTACTING WATER METERS - COLD WATER					
PART	Rating	Connection Size	Gallons Per Contact (GPC)		
MTR000-P	.25- 20 GPM	.50 NPT	Totalizer / Less Reed Switch		
MTR004-P	.25- 20 GPM	.50 NPT	1 GPC		
MTR100-P	.25- 20 GPM	.75" NPT	Totalizer / Less Reed Switch		
MTR101-P	.25- 20 GPM	.75" NPT	0.1 GPC		
MTR102-P	.25- 20 GPM	.75" NPT	0.25 GPC		
MTR104-P	.25- 20 GPM	.75" NPT	1 GPC		
MTR104-P-H	.25- 20 GPM	.75" NPT	1 GPC / Hall Effect Sensor		
MTR104-P-L	.25- 20 GPM	.75" NPT	1 LPC		
MTR107-P	.25- 20 GPM	.75" NPT	10 GPC		
MTR107-P-L	.25- 20 GPM	.75" NPT	10 LPC		
MTR300-P	.75- 50 GPM	1" NPT	Totalizer / Less Reed Switch		
MTR301-P	.75- 50 GPM	1" NPT	0.1 GPC		
MTR302-P	.75- 50 GPM	1" NPT	0.25 GPC		
MTR304-P	.75- 50 GPM	1" NPT	1 GPC		
MTR304-P-H	.75- 50 GPM	1" NPT	1 GPC / Hall Effect Sensor		
MTR304-P-L	.75- 50 GPM	1" NPT	1 LPC		
MTR307-P-L	.75- 50 GPM	1" NPT	10 LPC		
MTR400-P	1.5 - 100 GPM	1.5" NPT	Totalizer / Less Reed Switch		
MTR401-P	1.5 - 100 GPM	1.5" NPT	0.1 GPC		
MTR402-P	1.5 - 100 GPM	1.5" NPT	0.25 GPC		
MTR404-P	1.5 - 100 GPM	1.5" NPT	1 GPC		
MTR404-P-H	1.5 - 100 GPM	1.5" NPT	1 GPC / Hall Effect Sensor		

ID	YOU	KNOW?

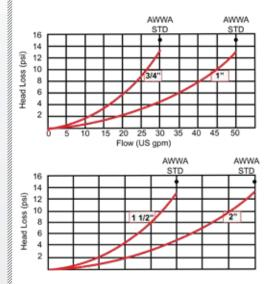
D

Pulsafeeder offers Contacting Head Water Meters certified to NSF 61 standards in both Lead Free Brass and Plastic.

#### LEAD FREE BRASS METER REPLACEMENT PARTS

PART	Part Number	Description	
	MTRSWITCH	Reed Switch	
	MTRSWPTRON	Reed Switch, LC with Cable	
	MTRSENSOR-HALL	Hall Effect Sensor	
.75"	MTRG1-1	Lid w/ Hinge Pin	
.75"	MTRG1-4	Coupling Assembly w/ Gaskets	
1"	MTRG3-1	Lid w/ Hinge Pin	
1"	MTRG3-2	Gasket Lens Assembly	
1"	MTRG3-4	Coupling Assembly w/ Gaskets	
1.5"	MTRG4-1	Lid w/ Hinge Pin	
1.5"	MTRG4-2	Gasket Lens Assembly	
1.5"	MTRG4-3	Internal Assembly w/ Register only available for MTR407-G	
1.5"	MTRG4-4	Coupling Assembly w/ Gaskets	
2"	MTRG5-1	Lid w/ Hinge Pin	
2"	MTRG5-2	Gasket Lens Assembly	
2"	MTRG5-5	Connection Gasket(2pcs)	
.75"	MTRP3-4	Coupling Assembly w/ Gaskets for Plastic Connection	
1"	MTRP1-4	Coupling Assembly w/ Gaskets for Plastic Connection	
1.5"	MTRP4-4	Coupling Assembly w/ Gaskets for Plastic Connection	

# PRESSURE LOSS **CURVE**





#### **PULSAFEEDER.COM**





# **ADVANTAGES**

• Uses an electric actuator to open or close its mechanism.

140° F (60° C)

- Suited to remote automatic flow control applications.
- Economical alternative to a solenoid valve.
- Last longer and is more reliable than standard solenoid valve.

# FEATURES & BENEFITS

- Long service life.
- Manual override.
- Fast response cut-offs.
- Signal feedback.
- Compact and light weight.

# **APPLICATIONS**

- Cooling Tower
- Industrial Water Treatment
- Water Filters & Filtration Systems
- UF Water Systems
- Purification Systems
- Smart Home Water Treatment Systems



Nova-Tech International Inc

#### CAPACITOR RETURN MOTORIZED BALL VALVE



Capacitor Return Motorized Ball Valve



Capacitor Return Motorized Ball Valve w/Terminal Block



Capacitor Return Motorized Ball Valve w/Power Cord

#### MOTORIZED CAPACITOR RETURN BALL VALVES

PART	Description
12-050-00	Capacitor Return MBV, 1/2", 304SS
12-050-00-B	Capacitor Return MBV W/ Terminal Block, 1/2"
12-050-00-J	Capacitor Return MBV W/ Power Cord, 1/2"
12-050-01	Capacitor Return MBV, 3/4", 304SS
12-050-01-B	Capacitor Return MBV W/ Terminal Block, 3/4"
12-050-01-J	Capacitor Return MBV W/ Power Cord, 3/4"
12-050-02-B	Capacitor Return MBV W/ Terminal Block, 1"
12-050-02-J Capacitor Return MBV W/ Power Cord, 1"	

# **SPECIFICATIONS**

Size	1/2" FNPT. 3/4" FNPT or 1" FNPT
Connection	NPT
Valve Body, Ball, & Stem	304 SS
Seals	Viton
Voltage	95 - 250 VAC
Torque - Max	1.5 ft lbs (2NM)
Control	On / Off
Power - Max	5W
Current	25 ± 5mA
Cycle Time	5-7 seconds
Actuator Housing	ABS
Rating	IP67
Cycle Life	70,000+
Junction Box Material	PVC
Power Cord Length	6 foot
Connection Cable	31 1/2 inches

#### **PULSAFEEDER.COM**



#### **SOLENOID VALVE**

#### **FEATURES & BENEFITS**

- Epoxy-encapsulated, UL listed coil
- Conduit connection plugs into coil
- Pilot hole in brass, not diaphragm



**Standard Solenoid Valve** 



**High Temp Solenoid Valve** 

#### STANDARD SOLENOID VALVES - 2 WAY NORMALLY CLOSED

PART	Material	MOPD- Max. Operating Press. Differential	Voltage
12-072-62	1/4" S.S. Body w/TFE Seat	150 psi MOPD at 160°F	120V/60, 110V/50
12-072-53	1/2" NPT Brass Body	0 psi min - 150 psi; 180ºF	120V/60, 110V/50
12-072-54	3/4" NPT Brass Body	0 psi min - 150 psi; 180ºF	120V/60, 110V/50
12-072-55	1" NPT Brass Body	0 psi min - 150 psi; 180ºF	120V/60
12-072-56	1" NPT Brass Body	5 psi min - 150 psi at 180°F	120V/60, 110V/50
12-072-57	1 1/2" NPT Brass Body	0 psi min - 150 psi; 180ºF	120V/60
MAG A C C C			

Mfr: ASCO

#### HIGH TEMP SOLENOID VALVES - 2 WAY NORMALLY CLOSED

PART	Material	MOPD- Max. Operating Press. Differential	Voltage
12-048-00	1/2" Brass Body, PTFE	0 psi differential, 100 psi @ 356 <sup>o</sup> F	115 VAC

# **SPECIFICATIONS**

Seals & Discs
Disc holder
Core Tube
Core & Plugnut
Springs
Shading Coil
Electrical Connection
Voltage

NBR or PTFE
PA
305 Stainless Steel
430F Stainless Steel
302 Stainless Steel
Copper
DIN (NEMA 4)
110-120 VAC / 50-60Hz

# Distributed by: Nova-Tech International Inc

#### **PULSAFEEDER.COM**

www.novatech-usa.com Tel: 1 (866) 433-6682







Up to 180° F (82° C)



100 PSI (7 BAR)



356º F (180º C)

# **ADVANTAGES**

- Long service life.
- Low internal leakage.
- · Automated bleed-off.
- 2 way normally closed.
- Diaphragm.
- Internally piloted valves.
- Reliable proven design for high flows.
- Small poppet valve for tight shut off.
- Designed for neutral media such as compressed air and cooling water.
- High temperature options are available.

Www.novatech-usa.com Tel: 1 (866) 433-6682

Standard Solenoid Valves

li Temp Solenoid Valves

#### **CORROSION COUPON RACKS**

#### **ADVANTAGES**

- Hydrostatically tested for maximum system performance exceeding industry standards.
- Typically installed on the side stream of re-circulating systems to allow for controlled testing of coupon samples.
- Available for cool or hot water systems.
- Available options include quick release coupon holders, flow meters, y-strainers and more.



Unistrut



HDPE\* Panel \* Panel color may vary

#### **CORROSION COUPON RACKS**

- Includes PVC Coupon Holder, Nylon Screw & Nut, PVC Inlet Ball VIv, Sch. 80

				Valves		
PART	Piping	Description	Water Flow Meter	Outlet Ball	.75" Brass Gate	Flow Control
2 STATION - HDPE MOUN	T - PVC F	PIPING				
CCR20	.75"	Standard	Ν	Ν	Ν	Ν
CCR20F5	.75"	Standard	Ν	Ν	Ν	5 GPM
CCR20X1X4	.75"	Max. 100 psi (7 bar) @ 130ºF (54ºC); Quick Release Coupon Holder	.75" hot/cold	Ν	Ν	N
CCR20X1X4X7	.75"	Max. 100 psi (7 bar) @ 130ºF (54ºC); Quick Release Coupon Holder	.75" hot/cold	PVC	Ν	N
CCR20X1X4X7X8DZ4	.75"	Max. 100 psi (7 bar) @ 130°F (54°C); 3/4" Polypropylene bowl strainer 30 mesh, Max. 150 psi at 70°F; Sample/Drain port; Quick Release Coupon Holder	.75" hot/cold	PVC	N	N
CCR2AX1X6X7	1.0"	Max. 100 psi (7 bar) @ 110ºF (43ºC); Quick Release Coupon Holder	1.0" cold	PVC	Ν	N
CCR20X1X7X8AF3	.75"	Quick Release Coupon Holder, Y Strainer	Ν	PVC	Ν	3 GPM
CCR20X1X7X8AF5	.75"	Quick Release Coupon Holder, Y Strainer	Ν	PVC	Ν	5 GPM
2 STATION - HDPE MOUN	T - Clear	PVC PIPING				
CCR20X4X8AX9	.75"	Max. 100 psi (7 bar) @ 130°F (54°C); Y Strainer	.75" hot/cold	Ν	Ν	Ν
CCR20X7X8DX9F5Z4	.75"	3/4" Polypropylene bowl strainer 30 mesh, Max. 150 psi at 70°F; Sample/Drain port	Ν	PVC	Ν	5 GPM
2 STATION - HDPE MOUN	T - CPVC	PIPING				
CCR20B	.75"	Standard	N	Ν	Ν	N
<b>2 STATION - UNISTRUT M</b>	OUNT -	BLACK IRON PIPING				
CCR2D	.75"	Standard	N	Ν	Ν	Ν
CCR20DX7F5	.75"	Standard	N	Ν	250 psi	5 GPM
CCR20DX7X8CF5	.75"	Y Strainer;	N	Ν	250 psi	5 GPM
4 STATION - HDPE MOUN	T - PVC F	PIPING				
CCR40	.75"	Standard	N	Ν	Ν	Ν
CCR40X7F5	.75"	Standard	N	PVC	Ν	5 GPM
CCR4X1X7X8AF5	.75"	Y Strainer; Quick Release Coupon Holder	Ν	PVC	Ν	5 GPM
4 STATION - HDPE MOUN	T - Clear	PVC PIPING				
CCR40X1X4X7X8DX9Z4	.75"	Max. 100 psi (7 bar) @ 130°F (54°C); 3/4" Polypropylene bowl strainer 30 mesh, Max. 150 psi at 70°F; Sample/Drain port; Quick Release Coupon Holder	.75" hot/cold	PVC	N	N
<b>4 STATION - UNISTRUT M</b>	OUNT - E	BLACK IRON PIPING				
CCR4D	.75"	Standard	N	Ν	Ν	Ν
CCR40DX7X8CF5	.75"	Y Strainer	Ν	Ν	250 psi	5 GPM
LIDDE in a cost in a dala with 0	after all all	t 4 are 25" HDDE all other HDDE are 50"				

HDPE mount models with 0 after digit 4 are .25" HDPE all other HDPE are .50"

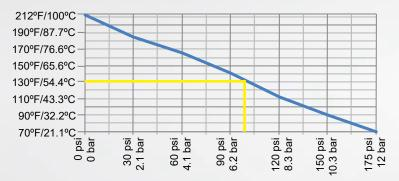
#### \*PULSAFEEDER

Distributed by: Nova-Tech International Inc

#### **PULSAFEEDER.COM**



#### **X4 OPTION MAX TEMP VS. PRESSURE**



# **X6 OPTION MAX TEMP VS. PRESSURE**



# **CORROSION RACK ACCESSORIES**

	COUPON RACK REPLACEMENT PARTS						
	PART	Description					
	16-756-51-1	Quick Release coupon holder with hardware					
(	16-756-50	PVC and CPVC holder with hardware					
a.	16-756-42 Steel on black iron holder with hardware						
1. T.	33-022-16 3/4" hot/cold water flow meter						
	COUPONS FOR CORROSION COUPON RACKS						
	& DEPOSIT MONI	TORS					
0.90	PART	Description					
( ) ( ) ( ) ( ) ( ) ( ) ( ) ( ) ( ) ( )	03-220-10	Mild Steel					
2	03-220-00	Copper					
	03-220-60	303 Stainless Steel					
	03-220-70	304 Stainless Steel					
	03-220-20	316 Stainless Steel					
	03-220-50	Nickel					
	03-221-30	Brass					
	03-221-40	Bronze					



03-221-50

000

#### **PULSAFEEDER.COM**

Aluminum

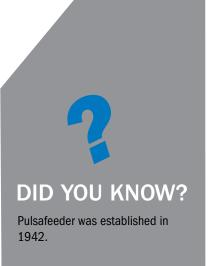
www.novatech-usa.com Tel: 1 (866) 433-6682

#### **APPLICATIONS**

- Cooling Tower Systems
- Once-Thru Cooling
- Closed Loop Cooling
- Boiler Water Systems

# FEATURES & BENEFITS

- Schedule 80 PVC piping assembly and components for standard applications.
- Schedule 40 black iron piping assembly and components for hot water applications.
- All black iron racks are supplied on unistrut for easy installation.
- Designed to ASTM specifications.
- Wall mountable for easy installation.
- Accepts ASTM test coupons.
- Plastic pipe systems are mounted on 1/4" or 1/2" poly panel.





# **BRACKET MOUNT**

 Two rugged steel brackets with four stainless steel bolts for mounting on a flat surface.

# **THREAD MOUNT**

• Provides a 2" threaded nipple for direct mounting on the bung of a supply drum or other threaded connector.

# **FLANGE MOUNT**

• Steel flange with four stainless steel bolts for mounting the mixer directly over the shaft hole.



Distributed by: Nova-Tech International Inc



# SPECIFICATIONS

	1/15 horsepower	5/16" x 28"		
	1/20 horsepower	5/16" x 28"		
Standard Shaft O.D and	1/4 horsepower	1/2" x 34"		
Length	1/3 horsepower	1/2" x 36"		
	1/2 horsepower	1/2" x 44"		
	1 horsepower	5/8" x 48"		
	Brass with Stainless	Steel set screws.		
Shaft Motor/Coupling Mounts	All mounts are steel All bolts are 18/8 St	with corrosion resistant paint. ainless Steel.		
Impellers	Impeller sizes vary with each horsepower motor to provide maximum mixing action with each model.			

#### PULSAFEEDER.COM



BRACKET	MOUNT			
Motor Type	PART	Description	HP	Shaft Length
	42747	115V ONLY	1/15	28"
Totally Enclosed	42844	115V / Prewired	1/2	36"
Air Open	J64080	230V/50Hz / Vinyl Coated	1/2	36"
·	42779	115V/230V/60Hz / Vinyl Coated	1/2	44"
		Description	НР	Shaft
Motor Type	PARI	Description	nr	Length
Totally Enclosed	42738	115V/230/60Hz	1/4	34"
Fan Cooled	42737	115V/230/60Hz	1/2	44"
FLANGE N Motor Type		Description	НР	Shaft
wotor type	PANI	Description	nr	Length
	J64013	115V / Prewired	1/20	24"
	J64027	115V / Vinyl Coated & Prewired	1/20	24"
Totally* Enclosed	J64027-2	115V / Vinyl Coated & Prewired	1/20	20"
Air Over	42748	115V	1/20	28"
	42753	115V / Prewired	1/20	28"
	42821	115V / Vinyl Coated & Prewired	1/20	28"
	42827	230V/50Hz / Prewired	1/20	28"
Totally Enclosed				
Totally Enclosed Fan Cooled	J64017 J42898	230V/50Hz / Vinyl Coated & Prewired 230V/60Hz / Prewired (UK)	1/20	28"

Motor Type	PART	Description	HP	Shaft Length
Open	42729	115V / Prewired	1/3	36"

WHEN MIXING SODIUM HYPOCHLORITE, ORDER VINYL SHAFT COATING. For explosion proof motor consult factory.

\* Use only Tank Model 40365 or J40366 with 1/20 hp Mixers.

#### **SPECIFICATIONS** Motor 1/15 HP 1/20 HP 1/4 HP 1/3 HP 1/2 HP 1 HP Horsepower RPM 1550 1550 1725 1725 1725 1725 Totally Enclosed Totally Enclosed Totally Enclosed Totally Totally Туре Open Enclosed Enclosed 115V / 230V / 115V 115V / 230V 115V / 230V 115V / 230V 115V Voltage 50Hz 2.9 1.9 / 0.75 5.6 / 2.8 6.8/3.4 9.6/4.6 13.6 Amperage Split Phase Sleeve Split Bearing Ball Bearing Split Phase Split Phase Split Phase Motor Shaded Pole Ball Bearing Ball Bearing Ball Bearing Design

Non Ventilated



PULSAFEEDER.COM

Bearing

www.novatech-usa.com Tel: 1 (866) 433-6682

# **MOTOR TYPES OPEN**

 1/3 horsepower motors are 1725 rpm, 115 volt, 60 cycle, split phase, sleeve bearing. 1.5 horsepower motors are 1725 rpm, 115/230 volt, 60 cycle, capacitor start, sleeve bearing.

# **TOTALLY ENCLOSED**

 Two types of totally enclosed motors, fan cooled or air over. Depending on model, horsepower ranges from 1/15 to 1.5, with rotational speeds ranging from 1550 to 1725 rpm, 115 volt, 60 cycle, ball bearing, shaded pole.

#### PREWIRED

• 6', 3 wire 18 gauge SJ cord and plug installed at factory.

## VINYL COATED

 Special vinyl corrosion resistant coating for stainless steel impeller and shaft required for sodium hypochlorite.



# **SOLUTION TANKS**

# **ADVANTAGES**

- Rugged line of tanks designed to fit most solution handling needs
- All tanks are constructed of polyethylene (PE)
- · Come in a variety of sizes



#### **LIGHT DUTY LINEAR TANKS**

- Sizes from 15 to 75 gallons.
- 15 Gallon translucent, 5 gal increments, child resistant cap.
- 30 Gallon HDPE cream.
- 40 Gallon HDPE white.
- 75 Gallon HDPE black, integral molded top, 4 in. diameter opening.



#### **HEAVY DUTY TAPERED TANKS**

- Sizes from 35 and 50 gallons.
- 5 gallon graduations.
- Rigid covers allow top mounting of Chem-Tech 100 and most PULSAtron pumps.
- 1/20 HP Flange Mount Mixers may be mounted on the cover.



#### INDUSTRIAL DUTY TANK SYSTEMS

- Tanks and covers translucent.
- Tank stands Heavy gauge steel with a black corrosion resistant finish.
- Base for pump mounting under tank prevents loss of prime by maintaining a flooded suction.
- Completely piped with PVC bulkhead, ball valve, y-strainer and suction tubing.
- Graduation increments in both gallons and liters.

LIGHT DUTY LINEAR / HEAVY DUTY TAPERED TANKS									
LIGHT DUTY Stand Options									
Size Gallons	Height Tank Only	Dia at Base	Dia at Top	Wall	Material	Series 100	Series C, C+, A+ & E*	Series E+ & E (LE33, LE34 & LE44)	PART
15	25"	14.5"	14.5"	0.078"	PE Translucent		J39373	J39378	40375
30	32"	18.5"	18.5"	0.094"	HDPE		J39374	J39379	J40360
40	41.3"	18.5"	18.5"	0.094"	HDPE		339374	128218	
75	41.75"	24.25"	24.25"	0.125"	HDPE	39324	J39377	J39382	J40362
HEAVY	DUTY								
Size Gallons	Height Tank Only	Dia at Base	Dia at Top	Wall	Material	Series 100	Series C, C+, A+ & E*	Series E+ & E (LE33, LE34 & LE44)	PART
35	28"	20"	23"	0.125"	HDPE		J39375		40365
50	42.5"	18.5"	23"	0.125"	HDPE	39321		J39379	J40366

\* Note: All Series E pumps except (LE33, LE34 & LE44)

HEAVY WALL								
Size Gallons	Height Tank Only	Dia at Base	Dia at Top	Wall Thk.	Material	Lid / Cover Type	Pump Mounting Options	PART
30	21.75"	21"	24.5"	0.25"	PE	Rigid PE	Cover Mount	42400
55	33.75"	21"	24.5"	0.25"	Translucent Cover			42401
INDUSTRIAL								
Size Gallons	Height Tank Only	Dia at Base	Dia at Top	Wall Thk	Material	Lid / Cover Type	Pump Mounting	PART
30	32"	18"	21"	0.25"				
55	32"	24"	27"	0.25"		FRP w/		42396
100	37"	30"	33"	0.31"	│ PE │ Translucent	White	Base Mount	42397
150	54"	30"	33"	0.31"		Gelcoat		42398
200	56"	34"	34"	0.31"	]			42399



Distributed by: Nova-Tech International Inc

#### PULSAFEEDER.COM



- Designed for chemical feed and water treatment applications.
- Standard access openings and threaded connections.
- Ready to place in service as equipped.
- Meet or exceed the EPA's requirements for secondary containment under 40-CFR 264.175.
- Standard Openings- 8" (16" on 300 gal.-up) Twist Lid, 2" & 1" female NPT top connections (plugged).
- Dual wall with fill top and pump mount pad.

DOU	DOUBLE WALL CONTAINMENT TANK							
Size Gallons	Height	Diameter	Material	Lid / Cover Type	Pump Mounting Options	PART		
20	23"	23.25"				42404		
62	38.25"	25"			0" Fill Com		42406	
120	47"	32"				Blue PE	8" Fill Cap	Tan Maunt
220	47"	48"			Top Mount	42408		
300	60"	48"		16" Fill Cap		42409		
500	61"	60"				42410		





#### **INTEGRATED TANK SYSTEMS**

- High density UV resistant translucent polyethylene (PE).
- 15 gallon capacity with 5 gal increments.
- Low level indicator allows visual monitoring of chemicals without opening the tank.
- Tight fitting child proof lid keeps the chemical free of contaminants and protects the surrounding area from chemical fumes.
- System consists of chemical tank with lid, bulkhead fittings, liquid level indicator, float assembly and feeder mounting hardware.

ITS TANK SYSTEMS						
Pump Type	Pump Series	Housing	Tube Conn. Size	PART		
Chem-Tech	Series 100	NA	1/4" 1/2"	J63063 J40490		
PULSAtron	"1" or "J" conn.	Series A+, C, C+, E (except below)	3/8"	J40490		
	"1" or "J" conn.	E (LE33-44) and E+	3/8"	J40495		



#### PULSAFEEDER.COM

www.novatech-usa.com Tel: 1 (866) 433-6682



#### TANK, STAND & FEED PUMP TANK SYSTEMS

- Complete compact feed system with from 7.5 up to 15 gallon capacity.
- Tank and metering pump both mount on a common, fitted base for a precise, secure installation.
- The 15 gallon tank has a low level indicator that allows visual monitoring of supply without opening the tank.

TSF TANK SYSTEMS						
Pump Series	Tube Conn. Size	PART				
Series 100	1/2"	J40442				
	3/8"	J40443				
"A" conn.	1/2"	J40444				
#1 conn.	3/8"	J40445				
"J" conn.	5/16"	J40482				
	Pump Series Series 100 "A" conn. #1 conn.	Pump Series         Tube Conn. Size           Series 100         1/2"           "A" conn.         1/2"           #1 conn.         3/8"				

Spulsafeeder www.novatech-usa.com

Tel: 1 (866) 433-6682

#### **FLOW METER**

///// 63





## **ADVANTAGES**

Easy to install.

- Easy to maintain.
- Easy to read numbering.
- Durable acrylic construction at economical prices.
- Ideal for simple flow measurement applications.
- Economical to a digital flow meter.



# **FLOW METERS**

PART	Description
33-022-16	Water Flow Meter 3/4" 1-10GPM; ABS Float and Guide Rods
33-023-02	Water Flow Meter 1/2" 0.5-5GPM; SS Float and Guide Rods
33-023-03	Water Flow Meter 3/4" 0.5-5GPM; SS Float and Guide Rods
33-023-04	Water Flow Meter 1/2" 0.2-2GPM; SS Float and Guide Rods

#### PRESSURE REDUCING VALVE







Distributed by: Nova-Tech International Inc



## ADVANTAGES

- Set the outlet pressure while protecting the system from excessive pressure of the supply side.
- Avoid pressurization damage.
- Reduce water consumption.
- Easy to set pressure indicator reduces a need for a pressure gauge.

# PRESSURE REDUCING VALVE

PART 12-050-13 Description Lead Free Brass Pressure Reducing Valve

# SPECIFICATIONS

Maximum Pressure Reduction	6:1 - Ratio to Outlet Pressure
Thread	1" Female NPT
Body	Lead Free Brass
Optical	Pressure Gauge 1/4" Connection
Weight	1.1 lbs

#### PULSAFEEDER.COM



#### **BACK PRESSURE VALVE**

#### **ADVANTAGES**

- Enhances the performance of chemical feed system by eliminating varying dosage rates caused by fluctuating downstream pressure.
- Applies positive discharge pressure to prevent siphoning.

# **SPECIFICATIONS**

 Valve Material

 PVC
 PVDF

 Max. Temperature
 140°F
 280°F

 Diaphragm Material
 .PTFE / EPDM

BACK PRESS	Flow Rate @ 150 psi				
PART	Size NPT	Material	Pulsating	Continuous	
NA200001-PVC	.5"	PVC / TFE		15 USgpm	
NA200001-PVD	.5"	PVD / TFE	100 USgph		
NA200001-316	.5"	SS / TFE			
NA200002-PVC	1"	PVC / TFE	500 USgph	26 USgpm	
NA200002-316	1"	SS / TFE	500 USyph		
NA200003-PVC	1.5"	PVC / TFE	1200 USgph	63 USgpm	
NA200003-PVD	1.5"	PVD / TFE			

Metal SS

300°F



MAX PRESSURE AT 70°F 375 PSI (Plastic/Noryl) 2000 PSI (Metal/Metal)



PRESSURE RELIEF ADJUSTMENT 10-150 PSI ( .7-10 BAR) 10-250 PSI (.7-17 BAR Stainless)

#### WALL MOUNT BRACKET

#### **ADVANTAGES**

- Mount on a wall or other vertical support in applications where it is necessary to have the pump mounted above a tank or drum.
- Makes installation simple.



**Steel Side Mount** 



**Steel Forward Mount** 

# WALL MOUNT BRACKET ASSEMBLIES

PART	Mount	Max Pump Weight	Description
L9908200-000	Side	22 lbs	ABS Plastic
L9902700-000	Side	50 lbs	12 Gauge Stainless Steel
L9911600-STL	Forward	50 lbs	14 Gauge Steel/Black Epoxy Coat Finish



#### PULSAFEEDER.COM

www.novatech-usa.com Tel: 1 (866) 433-6682

#### SIDE MOUNT FEATURES & BENEFITS

- Heavy duty ABS plastic or 12 gauge stainless steel.
- Universal pump mount.
- Mounting hardware included.
- Stainless steel pre-drilled.

#### FORWARD MOUNT FEATURES & BENEFITS

- 14 Gauge steel with black epoxy coat finish.
- Pre-drilled.

#### LOW FLOW METER





#### **ADVANTAGES**

- Excellent precision and versatility
- Rugged construction
- +/-2% accuracy (calibrated)
- Approximate Pulses/Liter (water): 572
- Integrates into MicroVision EX through Hall Effect (K factor) water meter inputs for calibrated results
- Water Meter plots available on PULSAlink, helps water treaters adhere to required local compliance requirements

# LOW FLOW METER

PART MTRGEAR-LF-KIT MTRGEAR-LF-KIT-EX Description Gear Low Flow Meter Gear Low Flow Meter ordered with MicroVision EX

# PRESSURE 100 or 200 PSI (7 to 14 BAR)

#### **PRESSURE GAUGE**



#### **ADVANTAGES**

- Liquid filled pressure gauge.
- Brass or Stainless Steel.
- 0.25" bottom or back connections.

PRESSURE GAUGE					
BOTTOM CONNECTION					
PART	Description				
12-130-04	Face 2", 100 PSI, Liquid Fill, 1/4" Brass Bottom Connection				
12-130-05	Face 2", 100 PSI, Liquid Fill, 1/4" SS Bottom Connection				
12-130-06	Face 2", 200 PSI, Liquid Fill, 1/4" Brass Bottom Connection				
12-130-07	Face 2", 200 PSI, Liquid Fill, 1/4" SS Bottom Connection				
12-130-08	Black Steel Face 2", 100 PSI, Liquid Fill, 1/4" Brass Bottom Connection				
12-130-09	Black Steel Face 2", 200 PSI, Liquid Fill, 1/4" Brass Bottom Connection				
BACK CONNEG	CTION				
PART	Description				
12-130-10	Face 2", 100 PSI, Liquid Fill, 1/4" Brass Back Connection				
12-130-11	Face 2", 100 PSI, Liquid Fill, 1/4" SS Back Connection				
12-130-12	Face 2", 200 PSI, Liquid Fill, 1/4" Brass Back Connection				
12-130-14	Black Steel Face 2", 100 PSI, Liquid Fill, 1/4" Brass Back Connection				
12-130-15	Black Steel Face 2", 200 PSI, Liquid Fill, 1/4" Brass Back Connection				

#### **PULSATRON.COM**

www.novatech-usa.com Tel: 1 (866) 433-6682

www.novatech-usa.com Tel: 1 (866) 433-6682

Distributed by: Nova-Tech International Inc

*m* 65

#### **CORPORATION STOP**

#### **ADVANTAGES**

- Available in sizes .75 in. and 1.0 in.
- Available in both NPT (male) and AWWA (male) pipe connection.
- Nozzle may be extended for injection near the center of a large main for more effective chemical dispersion.
- Nozzle assembly may be withdrawn and the corporation stop closed without interrupting the use of the main.



Reduced Lead Compliant PART	Thread	Description
J61462-LF	3/4" AWWA	
J61135-LF	3/4" NPT	w/ PVC Nozzle Assy
J61136-LF	1" AWWA	W/ FVC NOZZIE ASSy
J61191-LF	1" NPT	
J61462-C-LF	3/4" AWWA	
J61135-C-LF	3/4" NPT	w/ CPVC Nozzle Assy
J61136-C-LF	1" AWWA	
J61191-C-LF	1" NPT	



150 PSI Max (10 BAR)

# FEATURES & BENEFITS

- PVC or CPVC nozzles.
- Reduced lead compliant corporation stop.
- 7 ¾" (196mm) nozzle insertion depth.
- Stainless steel safety cable.

#### **SPECIFICATIONS**

PART	Injection Pipe		Injection Valve	Connection to	Material
	Diameter	Length	Connection	Main	
J61462-LF	.38 in (9.5 mm)	18 in	.5 NPT (female)	.75 AWWA (male)	PVC
J64162-C-LF		10 10		.75 AVVVA (IIIale)	CPVC
J61135-LF				75 NDT (mala)	PVC
J61135-C-LF				.75 NPT (male)	CPVC
J61136-LF	.50 in (12.7 mm)	7.5 in		1.0 AWWA (male)	PVC
J61136-C-LF				1.0 AVVVA (male)	CPVC
J61191-LF				1.0 NDT (male)	PVC
J61191-C-LF				1.0 NPT (male)	CPVC

Distributed by: Nova-Tech International Inc

#### **PULSATRON.COM**

www.novatech-usa.com Tel: 1 (866) 433-6682



#### **PULSATION DAMPENER**

PRESSURE Up to 150 PSI (10 BAR)

# FEATURES & BENEFITS

- Quick installation.
- In-line maintenance.
- Bodies in a full range of chemical resistant materials.
- Bladders for even the most corrosive applications.

# DID YOU KNOW?

Pulsation Dampeners improve pump system efficiency by removing pulsating flows from positive displacement pumps, insuring a smooth and continuous fluid flow and metering accuracy, eliminating pipe vibration and protecting gaskets and seals.

Sepure Affection Distributed by:

Nova-Tech International Inc

#### **ADVANTAGES**

- Produces near steady fluid flow.
- 99% pulsation and vibration free.
- Protects pumping systems form pulsation hammer, vibrations, and more.
- Improves pump system efficiency by removing pulsating flows from positive displacement pumps.
- Insures a smooth and continuous fluid flow and metering accuracy.
- Eliminates pipe vibration and protects gaskets and seals.
- Results in a longer lasting safer system.



SPECIFICATIONS							
Body Materials	Body Materials Pressure Rating at Ambient Temperature						
Polypropylene PVC PVDF	Up to 150 PSI (10 BAR)	-200 F to +2500 F (-290 C to +1210 C)					
316 SS		-600 F to +4000 F (-510 C to +2040 C)					
Bladder Compound	Applications	Temperature Limits					
EPDM	Use in extreme cold; good chemical resistance with ketones, caustics	-600 F to +2800 F (-510 C to +1370 C)					
CSPE	Excellent abrasion resistance; good in aggressive acid applications	-200 F to +2750 F (-290 C to +1350 C)					
Viton	Use in hot & aggressive fluids; good with aromatics, solvents, acids and oils	-100 F to +3500 F (-230 C to +1760 C)					
PTFE	Bellows design; excellent flex life; use with highly aggressive fluids	+400 F to +2200 F (+40 C to +1040 C)					
Viton is a registered trademark of E.L. DuPont Company							

Viton is a registered trademark of E.I. DuPont Company

#### **PULSAFEEDER.COM**



# **150 PSI PULSATION DAMPENERS - CHARGEABLE**

Volume	Body	Bladder	Connection	PART	Volume	Body	Bladder	Connection	PART
		EPDM	3/8" FNPT	NA601038-FPPE		POLY	EPDM	2" FNPT	NA637020-FPPE
		CSPE	3/8" FNPT	NA601038-FPPC	1		CSPE	2" FNPT	NA637020-FPPC
		TFE	3/8" FNPT	NA601038-FPPT	1		TFE	2" FNPT	NA637020-FPPT
	POLY	Viton	3/8" FNPT	NA601038-FPPV			Viton	2" FNPT	NA637020-FPPV
		CSPE	1/2" FNPT	NA601050-FPPC			EPDM	2" FNPT	NA637020-PVDE
		TFE	1/2" FNPT	NA601050-FPPT	370 cubic	PVDF	CSPE	2" FNPT	NA637020-PVDC
		Viton	1/2" FNPT	NA601050-FPPV	inches	PVDF	TFE	2" FNPT	NA637020-PVDT
10 cubic	PVC	TFE	1/2" FNPT	NA601050-PVCT	1		Viton	2" FNPT	NA637020-PVDV
inches	PVC	Viton	1/2" FNPT	NA601050-PVCV	1		EPDM	2" FNPT	NA637020-316E
		EPDM	3/8" FNPT	NA601038-PVDE	1	240.00	CSPE	2" FNPT	NA637020-316C
	PVDF	CSPE	3/8" FNPT	NA601038-PVDC	1	316 SS	TFE	2" FNPT	NA637020-316T
	PVDF	TFE	3/8" FNPT	NA601038-PVDT			Viton	2" FNPT	NA637020-316V
		Viton	3/8" FNPT	NA601038-PVDV		1	CSPE	3/4" FNPT	NA603675-FPPC
		EPDM	3/8" FNPT	NA601038-316E		POLY	TFE	3/4" FNPT	NA603675-FPPT
	316 SS	CSPE	3/8" FNPT	NA601038-316C			Viton	3/4" FNPT	NA603675-FPPV
		Viton	3/8" FNPT	NA601038-316V		PVDF	EPDM	3/4" FNPT	NA603675-PVDE
	POLY	CSPE	3/4" FNPT	NA608575-FPPC	36 cubic		CSPE	3/4" FNPT	NA603675-PVDC
	POLY	Viton	3/4" FNPT	NA608575-FPPV	inches		TFE	3/4" FNPT	NA603675-PVDT
	D) (D E	EPDM	3/4" FNPT	NA608575-PVDE			EPDM	3/4" FNPT	NA603675-316E
		CSPE	3/4" FNPT	NA608575-PVDC		040.00	CSPE	3/4" FNPT	NA603675-316C
85 cubic inches	PVDF	TFE	3/4" FNPT	NA608575-PVDT		316 SS	TFE	3/4" FNPT	NA603675-316T
Inches		Viton	3/4" FNPT	NA608575-PVDV			Viton	3/4" FNPT	NA603675-316V
		EPDM	3/4" FNPT	NA608575-316E			EPDM	2" FNPT	NA617520-FPPE
	316 SS	CSPE	3/4" FNPT	NA608575-316C		POLY	CSPE	2" FNPT	NA617520-FPPC
		Viton	3/4" FNPT	NA608575-316V		POLY	TFE	2" FNPT	NA617520-FPPT
							Viton	2" FNPT	NA617520-FPPV
							EPDM	2" FNPT	NA617520-PVDE
					175 cubic	PVDF	CSPE	2" FNPT	NA617520-PVDC
					inches	PVDF	TFE	2" FNPT	NA617520-PVDT
							Viton	2" FNPT	NA617520-PVDV

Viton Specifications: 150 PSI Maximum Pressure

2" FNPT

2" FNPT

2" FNPT

2" FNPT

NA617520-316E

NA617520-316C

NA617520-316T

NA617520-316V

EPDM

CSPE

TFE

316 SS



#### **PULSAFEEDER.COM**

www.novatech-usa.com Tel: 1 (866) 433-6682





Nova-Tech International Inc

#### PULSAFEEDER.COM





#### **PULSAFEEDER.COM**


NOTES


www.novatech-usa.com Tel: 1 (866) 433-6682



www.novatech-usa.com Tel: 1 (866) 433-6682

# VERTICALLY INTEGRATED **PRODUCTION PROCESS**







# SALES TOOLS

LITERATURE PULSAFEEDER.COM/LITERATURE

**WEBSITE** PULSAFEEDER.COM

**VIDEOS** PULSAFEEDER.COM/VIDEOS



27101 AIRPORT ROAD · PUNTA GORDA, FL 33982 PH: 941.575.3800 · FAX: 941.575.4085 PULSAFEEDER.COM



AN ISO 9001 CERTIFIED COMPANY

CAT001 I22



sales@novatech-usa.com www.novatech-usa.com Tel: (866) 433-6682 Tel: (281) 359-8538

Fax: (866) 433-6684 Fax: (281) 359-0084